PopDataViz


WHAT IS IT?

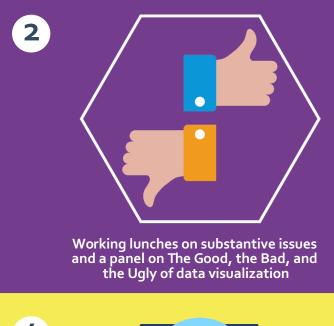
A three-day, training workshop on data visualization using R/R Studio.


GOAL

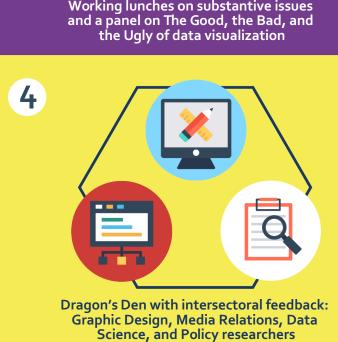
Improve the use of population data in research and evidence-based decision-making through sound data visualization.

HOW









PopDataViz2017:



Ran by the McGill Centre on Population Dynamics as a proof-of-concept

40 attendees

(fully subscribed in 72 hours; 33 on waitlist)

Interdisciplinary, cross-sector, and professional diversity, with participants from academia and government, from Bioethics, Computer Science, Demography, Economics, Epidemiology, Library Science, Management, Nutrition, Public Health, Political Science, Psychiatry, and Sociology.