### McGILL UNIVERSITY BOARD OF GOVERNORS



# Report of the Audit and Risk

Committee GD23-08

Board of Governors Meeting of October 5, 2023

#### Secretariat

845 Sherbrooke St. West, room 313 Montreal, QC, H3A 0G4 Tel: (514) 398-3948 | Fax: (514) 398-4758

The following items arise from the Audit and Risk Committee meeting of September 26, 2023. They are presented to the Board of Governors for its consideration.

### I. FOR ACTION BY THE BOARD OF GOVERNORS

1. Financial Report to the Board of Governors 2022-2023, [AD23-05 & AD23-06]
Audited Financial Statements and Auditor's Report

The Audit and Risk Committee received the 2022-2023 Financial Report to the Board of Governors and the financial statements prepared by management as well as the audited financial statements for the year ended April 30, 2023 from the external auditors, Deloitte. The external auditors confirmed their opinion that the financial statements present fairly and in all material respects the financial position of the University as at April 30, 2023, and that the opinion is without qualification.

Following presentation of the report, a private meeting was held with the auditors in the absence of management, and subsequently, a private meeting was held with management in the absence of the auditors.

By resolution, the Committee recommended to the Board of Governors, the approval of the Auditor's Report and Audited Financial Statements for the fiscal year ending April 30, 2022 as follows:

Be it resolved that the Board of Governors, on the recommendation of the Audit and Risk Committee, approve the 2022-2023 Financial Report to the Board of Governors including the external auditor's report and Audited Financial Statements of The Royal Institution for the Advancement of Learning/McGill University for the year ended April 30, 2023.

The Financial Report to the Board of Governors has been distributed as Appendix A. The financial statements, which include the auditor's report, are also included in Appendix A.

## 2. Appointment of External Auditors for Fiscal Year 2024

[AD23-07]

Following a public call for tender in June 2022 for external audit services, the Board of Governors approved, at its meeting of October 6, 2022, the appointment of Deloitte as the University's external auditor for fiscal years 2023 to 2027, subject to annual appointment.

Following discussion, the Audit and Risk Committee recommended to the Board that Deloitte be appointed as external auditors for the fiscal year ending April 30, 2024.

Be it resolved that the Board of Governors, on the recommendation of the Audit and Risk Committee, approve the appointment of Deloitte as external auditors of the University for the fiscal year ending April 30, 2024.

Be it further resolved that the Board of Governors approve that the Interim Vice-Principal (Administration and Finance) or the Associate Vice-Principal (Financial Services) be authorized to sign the contract and any related documents, subject to review by Legal Services.

# 3. Revisions to the Policy on the Approval of Contracts and Designation [AD23-08] of Signing Authority

The Audit and Risk Committee reviewed proposed revisions to the Policy on the Approval of Contracts and Designation of Signing Authority ("Signing Policy") for approval.

Revisions to the Signing Policy are proposed for the implementation of certain recommendations contained in the Report of the Special Project on Board Efficiency, namely, to increase the authority limit of the new Finance and Infrastructure Committee from \$7 million to \$10 million with regard to the approval of construction and renovation projects and IT projects, and to increase the authority limit of the Principal with regard to the approval of research award agreements and applications from \$6 million to \$10 million.

These amendments involve revisions to Appendix A and Table of the Signing Policy. For ease of reference, only Appendix A and Table B are appended herein. The entire Signing Policy may accessed on the Secretariat's policies and regulations website: <a href="here">here</a>.

By resolution, the Committee recommended to the Board of Governors, the approval of the Policy on the Approval of Contracts and Designation of Signing Authority as follows:

Be it resolved that the Board of Governors, on the recommendation of the Audit and Risk Committee, approve the proposed revisions to the Policy on the Approval of Contracts and Designation of Signing Authority, as presented in Appendix B.

### II. FOR THE INFORMATION OF THE BOARD OF GOVERNORS

# 1. Update on the Implementation of the Recommendations arising from [AD23-11] the Internal Audit Report Concerning Asbestos at Macdonald Campus

The Audit and Risk Committee received an update on the <u>Special Task Force's response</u> to the recommendations contained in the Internal Audit investigation report on the events that led to, and followed, the asbestos-related closure of buildings on Macdonald Campus in winter 2023.

Internal Audit's report was shared with the University community on September 18, 2023.

## 2. Progress Report on Internal Audits

[AD23-09] & [AD23-10]

The Audit and Risk Committee received a progress report on internal audits which have been recently completed or are still in progress. The Committee was also briefed on the status of action items from previous audits carried out by Internal Audit and next steps in planning the post-assessment exercise for the Enterprise Risk Management program.

The Audit and Risk Committee reviewed the results of an internal audit on the University's compliance with the 48 IT security obligations under the Act respecting the governance and management of information resources of public bodies and government enterprises ("Act"). The Act requires McGill to complete such an assurance audit every five years.

The review was carried out by the University's Internal Audit team within the timeframe outlined in the Act and a signed declaration to that effect was submitted to Government of Quebec by Vice-Principal (Administration and Finance) on behalf of the University. Following a review of the results, the Committee heard from Mr. Marc Denoncourt, Chief Information Officer, on Central IT's response to the findings and recommendations.

### 3. Enterprise Risk Management Overview: Human Resources Committee of the Board

The Audit and Risk Committee received a presentation from Fred Headon, Chair of the Human Resources Committee, on the mandate and functions of the HR Committee and recent activities in relation to the ERM Top Institutional Risks of Human Resources and General Health and Safety. This presentation briefed the Audit and Risk Committee on the ways in which the HR Committee exercises oversight of risk considerations and mitigation.

# 4. Update on Activities under the Policy on the Approval of Contracts and Designation of Signing Authority

[AD23-03]

The Audit and Risk Committee received an update on the activities under the *Policy on the Approval of Contracts and Designation of Signing Authority*, which came into effect on May 1, 2018. The results for the fourth fiscal quarter (February 1, 2023 – April 30, 2023)

and first fiscal quarter (May 1, 2023 - July 31, 2023) were presented to the Committee indicating total compliance in the number of reports submitted for both quarters.

## 5. Declaration of Compliance for period ended August 31, 2023

[AD23-01]

In accordance with its Terms of Reference, the Committee received and reviewed the Declaration of Compliance to August 31, 2023. The Declaration, which included signed reports by the responsible University Officers, generally confirmed the University's compliance with applicable laws and regulations.

# 6. Report on Quarterly Financial Results for Fiscal Period Ended July 31, 2023 and Variance Report

[AD23-02]

The Committee received a quarterly report on the financial results for the period ended on July 31, 2023 and a variance report. This included a summary of Construction Projects as at August 31, 2023.

### 7. 2023-2024 Audit and Risk Committee Orientation Package

[AD23-04]

The Committee received an orientation package for the 2023-2024 governance year, containing updated reference documents for the Committee's information.

**END** 

October 2023











2022/2023

# Financial Report To the Board of Governors



The Mission of McGill University

The *mission* of *McGill* University is the advancement of learning and the creation and dissemination of knowledge, by offering the best possible education, by carrying out research and scholarly activities judged to be excellent by the highest international standards, and by providing service to society.



Secretariat

845 Sherbrooke Street West, Room 313 Montreal, Quebec H3A 0G4 Tel.: (514) 398-3948 / Fax.: (514) 398-4758

#### Secrétariat

845, rue Sherbrooke ouest, bureau 313 Montréal, Québec H3A 0G4 Tel.: (514) 398-3948 / Téléc.: (514) 398-4758

### McGILL UNIVERSITY: RESOLUTION NO. GD211007-12.1.1

Extract from the minutes of a meeting of the Board of Governors of The Royal Institution for the Advancement of Learning/McGill University and The Royal Victoria College held in Montreal on October 7, 2021.

On a motion duly proposed and seconded, the Bey dof Cyern, on the recommendation of the Audit and Risk Committee, approved the 20 J21 Final Report to the Board of Governors including the external auditor's reput 1 Audited Paul Statements of The Royal Institution for the Advancement of Learning McGill University for the year ended April 30, 2021.

Signed this 8<sup>th</sup> day of October 2021.

Edyta Rog ska Secreta: General

# Financial Report to the Board of Governors

5

### Principal's Message

7

# Management Letter of Responsibility

8

**Highlights** 

12

Key Financial Indicators

14

### **Operational Highlights**

- 14 Overall Performance
- 16 Embedding sustainability in McGill governance and administration
- 17 Sustainability Facts
- 20 Infrastructure
- 22 Operations
- 23 Operational Highlights
- 24 Students
- 27 Government Funding
- 28 Graduation
- 30 International Students
- 31 Tenure-Track Academic Staff
- 32 Administrative and Support Staff
- 33 Administrative Staff Awards

34

### **Financial Highlights**

- 34 Mission
- 35 Total Combined Assets, Liabilities and Net Assets
- 37 Net cash position
- 39 Marketable securities at market value
- 40 Capital assets
- 42 Current liabilities
- 44 Deferred contributions
- 44 Long-term debt
- 44 Long-term liabilities Employee future benefits
- 45 Net Assets
- 46 Overall Sources of Revenues and Expenses
- 49 Total Grant revenue all sources
- 53 Research and Restricted Funding
- 55 Other Restricted Funds
- 56 Tuition and fees
- 58 Fundraising Activities
- 59 Endowment Gifts
- 60 Deferred Maintenance Campus Renewal
- 62 Master Plan Implementation Updates
- 64 Update on the New Vic Project
- 66 Update on the Fiat Lux Project

68

## **McGill Bond Rating**

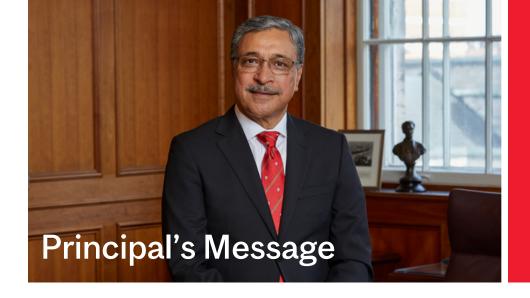
69

**Outlook** 

70

Glossary

72
Audited Financial
Statements



## An extract of Principal Saini's First Message to the McGill Community

"Over the years, I have been fortunate to enjoy a career in higher education that has taken me across continents. In these diverse contexts, I have seen how broadly McGill's legacy of excellence resonates. Built over two centuries and counting, it is a reputation that is owed particularly to the incredible people-the students, professors, staff, alumni, and volunteers - who comprise this community."

"As I prepared over the last few months to assume my new responsibilities, I have enjoyed learning more about the University's numerous contributions over time. In doing so, one question that I have been mulling over is: How do we expand on this stellar record of accomplishment to create a third century that surpasses the last two?"

"Fortunately, there are many strengths upon which we can already build. These include, for example, McGill's location and role in the Montréal and Québec communities, our extensive international presence and partnerships, our relentless pursuit of excellence that goes hand in hand with a steadfast commitment to equity, diversity, and inclusion, and our exceptional ability combined with an unshakable motivation to address the complex challenges facing our world."

"Our ability to deliver effectively on the promise we hold for this complex world will depend on our ability to work together as a cohesive McGill that is purposefully aligned with our mission. Over the next few months, I will have the opportunity to meet with many of you. I am eager to learn from you and to hear your thoughts on how, together, we will make McGill's third century our most impactful yet."

April 3, 2023

Links to supplement information providing additional in-depth discussion of University information include: Principal's Initiatives
Sustainability Progress and Reports
University Quick facts
Socially Responsible Investing
Budget Book
Pension Plan Annual Report
Campus Master Plan

McGill University is on land which long served as a site of meeting and exchange amongst Indigenous peoples, including the Haudenosaunee and Anishinabeg nations. We acknowledge and thank the diverse Indigenous people whose footsteps have marked this territory on which peoples of the world now gather.

# Management Letter of Responsibility

### To the Board of Governors of McGill University

The 2023 financial report to the Board of Governors (BOG) McGill University has been prepared by management and recommended to the BOG for approval by the BOG Audit and Risk Committee.

Management is responsible for the preparation and fair presentation of the financial report in accordance with the Generally Accepted Accounting Principles (GAAP). This responsibility includes selecting the appropriate accounting principles and methods and exercising an objective judgment when making decisions affecting the measurements of transactions.

In discharging its responsibilities for the integrity and fairness of the financial report, management designs and maintains the necessary accounting systems and related internal controls to provide reasonable assurance that transactions are authorized, assets are safeguarded, and financial records are properly maintained to provide reliable information for the preparation of the financial report.

The BOG oversees management's responsibility for the financial reporting through the Audit and Risk Committee. The Audit and Risk Committee, comprised of four individuals who are neither management nor employees of the University, and two ex-officio members, reviews the financial report and recommends it for approval to the BOG. The Audit and Risk Committee meets three times a year and fulfills its responsibilities by reviewing the financial information prepared by management and by discussing relevant matters with management and the external auditors. The Audit and Risk Committee is also responsible for recommending the financial report and the appointment of the University's external auditors to the BOG. The Audit and Risk Committee meets regularly with management and the external auditors to review the scope and timing of the audit, to discuss any audit findings and recommendations for improvement, and to ensure it has appropriately discharged its responsibilities

Deloitte LLP has been appointed by the BOG to audit the financial statements and report directly to the Audit and Risk Committee; their report follows. The external auditors have full and free access to, and meet periodically with, both the Audit and Risk Committee and management to discuss their audit findings.

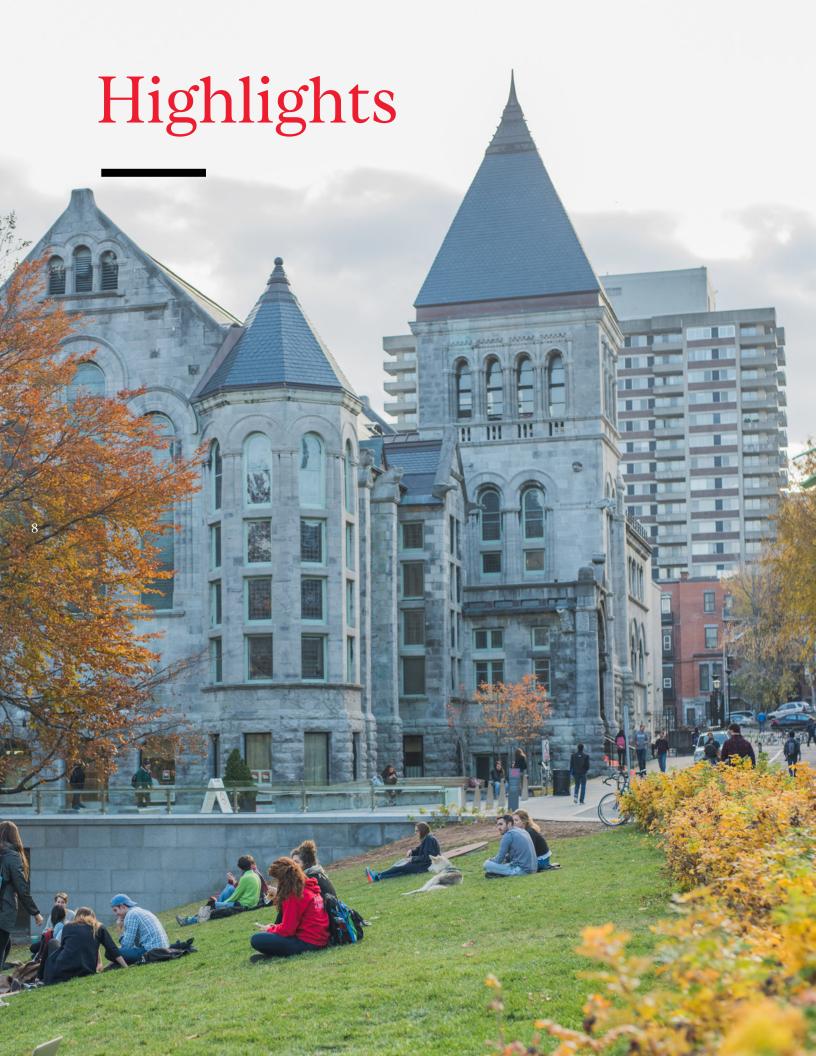
Respectfully submitted,

YVES BEAUCHAMP, C.M., C.Q., FCAE, Eng., Ph.D. Vice-Principal, Administration and Finance

\* In office until July 21, 2023. Interim Vice-Principal Diana Dutton took office thereafter.



CRISTIANE TINMOUTH, CPA
Associate Vice-Principal,
Financial Services



Operating loss of

\$28.4 M

for the year on a GAAP basis versus net operating loss of \$43.4 M in Fiscal 2022.

\$65.7M

Is the pension deficit as at April 30, 2023, in comparison to \$43.0 million as at April 30, 2022, as a result of a temporary unfavorable market condition at that point in time.

Aa2 AA-

Moody's and S&P Global Ratings maintained, respectively on both the Series A (\$150 million) Series B (\$160 million) and Series C (\$90 million) issuances. 9

# Highlights

Ministère de
l'enseignement supérieur
du Québec (MES)
Calculs Définitifs, which
confirms our final
provincial funding for
Fiscal 2023, were received
on July 6, 2023.
Our recurring envelopes
amounted to
\$408.8 million.

4%

### **DISTRIBUTION RATE**

The total income distribution on endowment funds amounted to \$72.4 million on interest and dividend income of \$22.5 million, resulting in an over distribution of \$49.9 million.

This was more than offset by Unrealized gains of \$110.3 million (2022 - unrealized losses of \$232.4 million).

\$104.9 M

Amount granted for infrastructure and IT spend by MES for Fiscal 2023. (Fiscal 2022 - \$131.4 M granted)

A decrease of \$26.5 million over Fiscal 2022. Capital expenditures allocated to the Series B debentures of \$160 million and the Series C debentures of \$90 million were \$12.9 million for IT projects and \$7.2 million for deferred maintenance for the fiscal year ended April 30, 2023. The total spend to date for IT projects is \$108.4 million and for deferred maintenance projects is \$116.3 million.

# 2023

# \$26.5 M

Long-term debt financing through Financement Quebec to June 30, 2023 as confirmed by MES. (Fiscal 2022 - \$118.7 M)

The entire allocation was received by November 2022. On January 26, 2022, a new financing regime was implemented through MES with Financement Quebec to borrow for MES funded portion of capital projects up to \$988.2 million to May 31, 2023 via short term lines of credit. As at April 30, 2023, \$248.6 million was drawn for the MES funded portion of capital projects.

Non-MES-funded capital projects continued to be transacted through McGill's established borrowing facilities.

# The Campus Master Plan

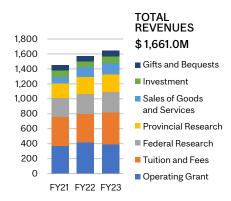
endorsed by the Board in May 2019, is actively being implemented.

This Master Plan is a living document that articulates a vision for increasing the quality of teaching, learning, research and student life—all while adhering to principles of sustainable growth, sound financial management, and responsible stewardship of heritage buildings.

# Key Financial Indicators

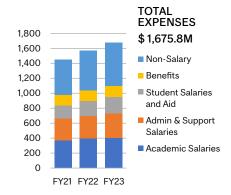
### **TOTAL REVENUES**

- Revenues increased by \$81.8M or 5.2% in large part to investment income increase of \$20.3M (24.5%)
- Federal research grants increased by \$22.2M (8.6%)
- Return to campus increased Sales of Goods and Services by \$17.7M (14.0%)
- · Gifts and Bequests increased \$8.9M (13.3%)
- Provincial operating grant increased by \$11.1M (2.6%)
- Tuition and Fees as well as Provincial research grants remained stable over FY22



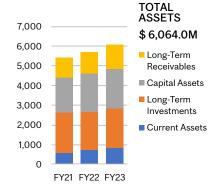
#### **TOTAL EXPENSES**

- Expenses increased by \$120.3M (7.7%)
- Academic salaries increased by \$14.0M (3.6%) largely attributed to salary policy
- Admin & support salaries increased \$24M (7.7%) due to negotiated pay increase and the annual compensation review
- · Benefits increased commensurate with salaries
- Student salaries and aid increased \$12.5M (7.9%)
- Non-salary increased \$55M (10.7%) largely due to increased travel and building occupancy costs as activities resumed to pre-pandemic levels



#### **TOTAL ASSETS**

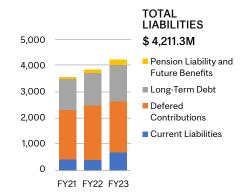
- Total assets increased \$365.3M (6.4%)
- Net capital assets increased \$126.1M (6.6%)
- Long-term receivables increased \$96.8M (8.9%) on account of research and capital grants
- Long-term investments, at market value, increased \$47.5M (2.5%)
- Current assets increased \$92.M (12.6%) largely attributed to excess cash invested in short-term investments



# Key Financial Indicators

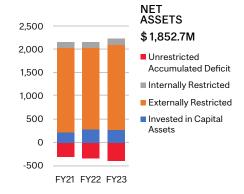
### **TOTAL LIABILITIES**

- Total liabilities increased \$36.3M (9.4%)
- Net deferred contributions increased by \$124.1%
   (6.0%) due to increased capital contributions
- Current liabilities increased \$255.6M (63.1%)
   largely due to increased short-term borrowings from
   Financement Quebec (FQ) related to capital projects
- Long-term debt decreased \$48.2M (3.9%) due to the new financing regime with FQ
- Pension and future benefit obligations increased by \$28.8M (22.6%) due to year end remeasurements at current interest rates.



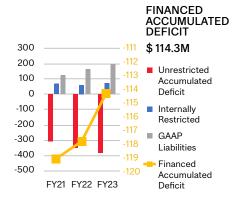
#### **NET ASSETS**

- Net assets increased \$41.2M (2.3%)
- Internally and externally restricted fund balances increased
- Unrestricted accumulated deficit increased due to pension and post employment remeasurements and increased post-pandemic expenses exceeding revenues



## FINANCED ACCUMULATED DEFICIT (FAD)

- The FAD represents the accumulated deficit net of internally restricted fund balances and GAAP liabilities for vacation, pension and post-employment obligations
- The Unrestricted accumulated deficit has increased to \$385M (12.0% increase)
- The FAD has decreased to \$114.9M (2.5%) as GAAP liabilities and internally restricted fund balances have increased



# Operational Highlights

# **Overall Performance**

McGill continues to positively distinguish itself from peer institutions, as indicated by the following performance highlights from FY 2022-2023:

### Rankings

- QS World University Rankings: McGill is Canada's top university, and placed #31 in the world, down from #27 last year.
- Maclean's magazine: McGill was named the #1 medical-doctoral university in Canada for the 18th consecutive year.
- Times Higher Education World University Rankings: McGill placed#46, down from #44 last year.
- Times Higher Education World Reputation Rankings: McGill placed #50, down from #41 last year.
- Academic Rankings of World Universities ("Shanghai Rankings"): McGill placed #73, down from #67 last year.
- QS World University Rankings by Subject: Forty-four subjects taught at McGill rate in the top 100 worldwide, with 28 ranked in global top 50.
  - The University has three subjects ranked in the global Top 10, one more than last year. McGill's top performer is Engineering Mineral & Mining, coming in at sixth for the second-straight year. It marks the seventh consecutive year Mineral & Mining ranks in the global Top 10. Anatomy & Physiology rates seventh best in the world, jumping from 15th in 2022. McGill's other Top 10 subject is Library & Information Management, holding steady at eighth spot for the second straight year. Rankings are based on a detailed comparative analysis of 15,700 individual university programs taken by students at 1,594 universities in 93 countries and territories.
- Center for World University Rankings (CWUR) annual World University Rankings: In the CWUR's annual Global 2000 Rankings, McGill came in at 26th, moving up from 27th last year. The ranking puts McGill in the top 0.2 per cent in the world. To compile its Global 2000 list, the CWUR rates 20,531 institutions from 95 countries.



# Embedding sustainability in McGill governance and administration

In 2014, McGill launched its first sustainability strategy, which included a bold commitment to embed sustainability in its governance and administration. Since that date, McGill has made great strides towards this goal—implementing several key initiatives that have undoubtedly strengthened the institutional culture of sustainability at the University.

One of the first actions taken was to embed sustainability considerations into all decisions made by McGill's governing bodies. By incorporating a sustainability section in the memoranda accompanying files and reports, sustainability was acknowledged and prioritized in the various dossiers being reviewed. Soon after, the University started publishing an annual sustainability report—which is also shared with the Board of Governors—to ensure the University leadership is informed about the institution's sustainability achievements and progress.

Four sustainability key performance indicators (KPIs) were also added to the set of KPIs that the Board of Governors reviews annually to measure institutional success. These four KPIs track the University's greenhouse gas emissions, its sustainability rating, its waste diversion rate, and the implementation of its sustainability strategy. Their inclusion, alongside core activities such as enrolment, research, and employee satisfaction, demonstrates that advancements in sustainability are considered strategic priorities for McGill. This momentum culminated when a Board Committee on Sustainability was convened in 2020 to help the University establish and achieve institutional sustainability priorities, and to monitor progress.

As the University keeps working towards decarbonizing its energy systems, increasing biodiversity, and minimizing waste, among other sustainability initiatives, these measures to embed sustainability in McGill's governance and administration ensure that sustainability considerations are tackled at the highest level of our institution.



# Sustainability Facts

(May 1, 2022 - April 30, 2023)

More than **15,000** kilograms of produce grown at the Macdonald Campus Farm was served at dining halls on the Downtown campus in 2022 as part of the McGill Feeding McGill program.

The Sustainability Projects Fund (SPF), the largest fund of its kind in Canada, financed its 300<sup>th</sup> project in August 2022. Since its creation, the SPF has allocated more than **\$10.8** million in seedfunding to support student- and staff-led initiatives on campus.



More than **44,500 trees** have been planted as part of the Bayano-McGill Reforestation Project, a partnership with Indigenous communities in eastern Panama. Since 2020, this project has offset more than 1,000 tonnes of CO<sub>2</sub>e emissions, contributing to McGill's progress toward carbon neutrality.

# Sustainability Facts

(May 1, 2022 - April 30, 2023)

More than 2,100 McGill community members participated in sustainabilityrelated workshops, trainings or presentations hosted by the Office of Sustainability in 2022, and more than 5,200 volunteers have been mobilized to assist with sustainability projects on campus.



One in five vehicles used on the Downtown campus by Facilities Management and Ancillary Services are electric, and as of Fall 2020, there were **21 charging stations** across McGill campuses, including 16 in the recently renovated McIntyre Medical Building parking garage.

McGill launched an online
sustainability module available
to all students who want to learn
about ways they can incorporate
sustainability into their time at
McGill. This flagship action of the
University's sustainability strategy
is part of a commitment to provide
more sustainability education
opportunities.

The expansion of McGill's compost collection efforts allowed the Downtown campus to divert **28,586 kilograms** of organic waste (roughly the weight of five elephants) in the first seven months of 2022 alone.





# Infrastructure

In 2022-2023, work was completed on 15 projects, including on the following major projects:

- Leacock Amphitheatre: demolition and reconstruction of the terrace on the west side of the Leacock Building and redesign as an exterior amphitheatre, repairs to façades and waterproofing of underground structure.
- Lyman Duff Medical Building, Pain CERC: complete interior demolition and redesign of basement, 1st and 2nd floors of the 'new wing' to create central hub for research on pain.

There are currently 59 projects in construction. Work on the following projects is scheduled to be completed by the end of FY 2024:

- Macdonald Stewart Library Building: repairs and restoration to exterior masonry walls, waterproofing of foundation walls, replacement of windows, refurbishing of interior spaces and upgrades to electromechanical systems.
- **Stewart Biology** (redevelopment of west wing): interior reconstruction to create state-of-the-art research and teaching spaces.
- Construction of a new greenhouse at Macdonald Campus.
- Burnside Hall: extensive renovation of the basement classrooms and washrooms.


Work continued or began on several projects, including:

- Sylvan Adams Sports Science Institute: redevelopment of four row houses on Pine Ave. to welcome new sports research institute.
- Restoration of façades at New Residence Hall, to be completed over three summers.
- **Strathcona Music**: rehabilitation of the building envelope is underway and will continue into 2026, including consolidation of foundations, structural reinforcement of gables and roofs, and restoration of masonry walls and windows.
- Raymond Building (Macdonald Campus): replacement of roof, repairs to foundation and installation of French drain, replacement of HVAC systems and fume hoods, installation of sprinklers, emergency showers and eyewash stations.
- **Downtown powerhouse**: electrical infrastructure upgrades and other modifications required to support the installation of two electric boilers (replacing one of the natural gas boilers) and of an energy recovery system. The use of this new equipment will lead to a significant reduction in the University's greenhouse gas emissions and contribute to its goal of achieving carbon neutrality by 2040.

There are currently more than 50 projects scheduled to go to construction in the coming year, including the following major projects:

- The transformation of the downtown lower campus continues with the redesign and reconstruction of the upper portion of the main road, from the Y intersection to the McCall MacBain Arts Building, scheduled for 2024.
- Pollack Hall: modernization of the concert hall, including improved seating, lighting, and audiovisual capacity, renovation of backstage and artists' spaces, and upgrade of HVAC systems.
- · Replacement of the curtain wall at 680 Sherbrooke.
- · Replacement of the electrical distribution infrastructure at **Burnside Hall**.
- Upgrade of electrical and mechanical systems at the McConnell Arena.

SOURCE: FACILITIES MANAGEMENT AND ANCILLARY SERVICES



# **Operations**

McGill has been named to the **Montreal's Top Employers** list for the 15<sup>th</sup> consecutive year. The University earned recognition for a wide range of its employee benefits. Topping the list are flexible work arrangements and generous vacation plans offered to employees - with a starting vacation allowance of three weeks and reduced summer hours. McGill was also cited for its family-friendly benefits, including maternity leave top-up payments for new mothers. New parents have the flexibility to extend their parental leave to an unpaid leave of absence and may take advantage of onsite daycare at McGill's downtown campus when returning to work. McGill was also recognized for its commitment to equity, diversity, and inclusion, notably its dedication to increasing the representation and career opportunities for Black staff as part of its Action Plan to Address Anti-Black Racism.

McGill's **Interim Flexible Work Arrangements (IFWA)** program passed the one-year mark on June 1, 2023. With over 2,000 administrative and support staff participating and benefitting from increased flexibility in their work schedules, this program has been an important source of learning about evolving employee and employer needs across the University. The program has been extended to allow administrative and support staff to continue with their current IFWA arrangements while McGill actively engages in determining the next steps.

Shaping the Future of Healthy Hybrid @ McGill is a university-wide initiative currently underway to help McGill shape the guiding principles and frameworks that will inform the next phase of flexible work arrangements for administrative and support staff. The University has made important progress in gathering data and learning from the IFWA program, as well as from other important initiatives including the New Models of Work pilot project, surveys, and benchmarking with other institutions. Beginning in January of this year, focus groups with multiple stakeholders from across the community are providing feedback based on their experiences with hybrid work, and helping to identify and address important questions that emerge in our highly diverse work environment.

Source: Human Resources



### 23

# Operational Highlights

39,513
STUDENTS
Fall 2022
enrollment figures
0.63% increase over
Fall 2021

1,704
TENURE TRACK
ACADEMICS

4,374
ADMIN & SUPPORT
STAFF



# **Students**

Total student enrolment at McGill in Fall 2022 surpassed the 39,500 mark between its downtown and Macdonald campuses. The majority of the students (81%) are enrolled in full-time undergraduate and graduate programs, as highlighted in the chart below.

Part-time undergraduate and graduate students represent 13%, while the remaining 5% of the population are students associated with post-doctoral studies, medical residents and fellows and other categories of students. Graduate students (full and part-time) accounted for 26% of the total.

Overall, enrolment increased by 0.63% year-over-year (prior year decrease of 1.18%), as highlighted below:

# Student Enrolment (Fall)

	2022	2021	2020	2019
	39,513	39,267	39,736	39,664
	0.63%	-1.18%	0.18%	-0.71%
FULL-TIME UNDERGRADUATE	23,140	23,520	24,041	23,931
PART-TIME UNDERGRADUATE	3,945	3,245	3,443	3,547
FULL-TIME GRADUATE	9,048	9,114	8,254	8,301
PART-TIME GRADUATE	1,296	1,297	2,011	1,900
POSTDOCS, RESIDENTS, FELLOWS	2,084	2,091	1,987	1,985



The total student enrolment is distributed amongst our 10 Faculties, our School of Continuing Studies and Interfaculty Studies as depicted in the table below outlining Fall 2022 enrolments.

Enrolment by Faculty (Full-time and Part-time) Fall 2022	# of Students	Percentage of Student Population
Agricultural & Environmental Sciences	1,777	4.5%
Arts	10,017	25.4%
School of Continuing Studies	2,290	5.8%
Dentistry	278	0.7%
Desautels Faculty of Management	3,176	8.0%
Education	2,590	6.6%
Engineering	4,637	11.7%
Law	907	2.3%
Medicine and Health Sciences (i)	5,895	14.9%
Schulich School of Music	851	2.2%
Science	6,292	15.9%
Subtotal	38,710	98.0%
Interfaculty Studies (ii)	803	2.0%
Total	39,513	100%

<sup>&</sup>lt;sup>(i)</sup> A total of 5,895 students are enrolled in the Faculty of Medicine and Health Sciences. At the undergraduate level, this includes 1,046 undergraduate students in the Ingram School of Nursing (Bachelor of Nursing [Integrated] and BSc Nursing) and the School of Physical and Occupational Therapy (BSc Rehabilitation Science), and 809 students in the MDCM Program. There are also 2,331 students enrolled in graduate-level programs, 310 postdocs, and 1,399 residents and fellows.

<sup>(</sup>ii) Interfaculty Studies consists of 803 graduate students completing programs in Neuroscience (586); Biological and Biomedical Engineering (166) and Quantitative Life Sciences (51).

This mix of student enrolments effectively translates into full-time equivalent units (FTEs) which is the basis of government funding (grants), tuition and fees. The following chart highlights the billed (tuition) FTEs over the last four years, realizing that McGill's overall student population is made up of students originating from Québec and the rest of Canada, as well as International students.

The MES funding model funds students at various amounts based on their discipline of study. For example, in fiscal 2023, an undergraduate student in Arts (grouped under Sciences *humaines et sociales* sector by MES) is funded at an annual amount of \$7,333. On the other hand, an undergraduate student in Dentistry (classified as Médicine dentaire by MES) is funded at \$35,772 per year.

### **Billed Tuition - Student FTEs**

	2023	2022	2021	2020
	32,920	33,355	34,162	33,087
	-1.30%	-2.36%	3.25%	0.95%
QUEBEC STUDENTS	18,019.54	17,748.26	17,777.02	16,903.49
CANADIAN STUDENTS	8,051.58	8,092.61	8,294.61	7,945.78
INTERNATIONAL STUDENTS	1,333.5	1,388.18	1,377.43	1,565.84
SELF-FUNDED PROGRAMS	493	547	473.98	572.79
DEREGULATED INTERNATIONAL UNDERGRADUATES	5,023	5,579	6,239.34	6,099.54

SOURCE: MCGILL FINANCIAL SERVICES

Overall, the total numbers of full-time equivalent (FTE) students decreased over 2021-22 by approximately 1.30%. The overall number of international FTEs (excluding those exempt from the supplement) decreased by 8.76% to 6,356 from 6,967 in the prior year.

The tuition fee (regulated by MES) for a full-time Québec student in 2022-23 was \$2,797.20 (\$93.24 per credit), an increase of 2.64% from 2021-22. The fee for a full-time out-of-province Canadian student was \$8,730.30 (\$291.01 per credit including supplements), a 2.64% increase from 2021-22. The fee for an International student in 2022-23 ranged from \$19,128.60 (\$637.62 per credit) to \$63,693.60 (for the BCOM) including supplements, depending on the program. Currently, MES regulations require all Canadian Masters students to pay the out-of-province supplement, while Canadian Ph.D. students are exempt.

Since 2013-14, fee increases for regulated tuition have been limited to a cost of living index based on the "change in household disposable income for Quebec residents". In 2022-23 the MES changed the indexation basis to the Consumer Price Index for Quebec (2.64% increase in the base Quebec rate of tuition in 2022-23)

These tuition amounts include amounts required to be contributed to the Province's financial aid regime.

In addition, McGill's current practice continues to set aside 30% of net tuition increases to the institutional financial aid program.

# **Government Funding**

All tuition fee supplements paid to McGill University by Canadian and International students are deducted from the University's operating grant. The total supplements deducted from our operating grants amounted to \$65.5 million (2022: \$60.1 million), representing 16.8% of all tuition collected. The government does provide a limited number of differential fee waivers for international students at the Graduate level which are administered through the Graduate & Postdoctoral Studies Office.

Starting in Fall 2015, newly admitted students from France paid fees at the Canadian rate due to a signing of an entente between Quebec and France. Following this, in Fall 2018, a new agreement signed with Belgium provides similar rates to students who are french native speakers. All MBA, certain specialized Masters in Management programs and a small number of students registered in distance programs outside of Quebec pay a self-funded tuition rate.

As of 2019-20, the government announced that all undergraduate International students could be deregulated, as well as 2nd cycle graduate non-thesis programs including post-graduate medicine and dentistry programs. No grant would be allocated for the students by the Province. Universities in Quebec were therefore permitted to set the tuition rate for all such programs. Tuition for newly enrolled students increased by 12.6% in 2022-2023 for several of these deregulated programs. Returning students experienced more modest tuition increases (3.0% in 2022-23). Previously, only specific undergraduate disciplines, including Management, Science, Engineering, Law, Mathematics and Computer Science had been deregulated. All other international tuition fees in excess of the Québec (regulated) basic tuition fee (\$2,797.20) are effectively remitted in their entirety to the Québec government via a "claw-back" in the annual operating grants.

The deregulation of the afore-mentioned programs generated revenues of \$160.7 million in 2022-2023 (2021-22: \$165.8 million).

MES has defined Frais Institutionnels Obligatoires (FIOs), which essentially represent those administrative fees charged by universities to students in addition to tuition. The annual increase for McGill in 2022-2023 was limited to 2.64%, unless specific agreements are acknowledged by both McGill and the affected student groups/representatives.

The total "FIO's" revenue amounted to \$43.4 million (2022: \$41.8 million). In addition to FIOs, other student fees charged for non-credit courses, student services, Athletics, and other activities totaled \$26.5 million (2022: \$25.3 million). These fees, combined with tuition, totaled \$389.1 million (2022: \$389.1 million) and represent 37.9% (2022: 39.9%) of operating revenues.



# Graduation

Degrees are awarded at two periods during the academic year: Fall and Spring Convocations. The following chart depicts the total number of degrees awarded for the two terms of the following academic years.

Graduation	2021-2022	2020-2021
Undergraduate	6,423	6,540
Masters	2,018	2,094
Doctoral	517	486
Certificates & Diplomas (Grad)	543	547
Residents & fellows	26	26
Total	9,527	9,693

SOURCE: ENROLMENT SERVICES

Degrees, Certificates and Diplomas awarded, by Faculty	2021-2022	2020-2021
Agricultural & Environmental Sciences	469	481
Arts	2,316	2,434
Arts & Science (B.A. & S.c.)	138	123
School of Continuing Studies	748	843
Dental Medicine and Oral Health Sciences	96	82
Desautels Faculty of Management	915	1,008
Education	712	681
Engineering	956	1,013
Interfaculty Studies	107	98
Law	232	232
Medicine and Health Sciences	1,168	1,120
Schulich School of Music	216	245
Science	1,454	1,333
Total	9,527	9,693

SOURCE: ANALYSIS, PLANNING & BUDGET OFFICE





# **International Students**

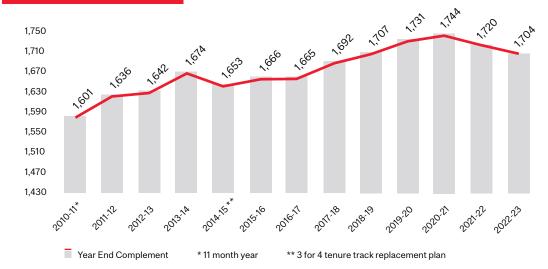
In 2022, McGill welcomed over 12,000 International students from a variety of countries around the world, of whom 85% are from the countries listed.

	International Students	- Full-time and Part-time
	Top 20 Countries	Fall 2022
1.	China	2,697
2.	France	2,146
3.	USA	2,052
4.	India	777
5.	Iran	414
6.	Mexico	225
7.	United Kingdom	211
8.	Saudi Arabia	207
9.	Turkey	189
10.	South Korea	189
11.	Bangladesh	166
12.	Brazil	122
13.	Lebanon	119
14.	Pakistan	109
15.	Germany	98
16.	Kuwait	94
17.	Belgium	88
18.	Morocco	83
19.	Nigeria	81
20.	Egypt	79
Sub-	Total	10,146

# **Tenure-Track Academic Staff**

Our academic staff ranks have continued to grow to support the new programs and program offerings to students. The academic renewal program, which started in the early 2000s, has resulted in many new faculty members, coming from all over the world in various fields of study. Currently, the total number of tenure-track academics is 1,704 as compared to 1,271 (fiscal 2000) prior to the academic renewal program. The Fiscal 2023 year end count is slightly lower predominantly due to Covid-related delays in hiring and immigration.

### **Tenure-Track Academics**



SOURCE: ANALYSIS. PLANNING & BUDGET OFFICE



# Administrative and Support Staff

The support network required to assist both students and professors is varied and comes from a variety of individuals working in different capacities around the University. A total of 4,374 individuals work to support the academic and research mission of the University, as at January 31, 2023, highlighted below:

Part-Time **225** 

66 Management

83 Clerical

42 Technical

**32** Trade/Services

2 Other (nurses, residences, Gault Estate)

Full-Time 4,149

2,168 Management

**1,218** Clerical

332 Technical

359 Trade/Services

**59** Library Assistants

13 Other (nurses, residences, Gault Estate)

4,374

2,234 Management

**1,301** Clerical

**374** Technical

**391** Trade/Services

**59** Library Assistants

15 Other (nurses, residences, Gault Estate)



# Financial Highlights

#### Mission

Administration and Finance is entrusted with McGill's physical, financial, technological and human resources. Each day we strive to continually improve as we provide a respectful, supportive and safe environment for all. Hailing from diverse professions, we are committed to our work and accountable for getting the job done right as we partner with those whose learning, teaching, research and administrative contributions make McGill extraordinary.

We are committed to a *culture of* service and performance.

# **Reporting Period**

# Year Ended April 30, 2023

Total combined assets, liabilities and net assets include the Operating (Unrestricted) Restricted, Plant and Endowment Funds.

#### **Total Combined Assets**

**2023:** \$6.06 billion (2022: \$5.69 billion)

(in millions of dollars)

	2023	2022
Cash and short term investments	354.3	275.3
Receivables, including operating, government operating grant, grants and contracts related to research, capital grants, student loans and investment income	453.5	443.1
Prepaid expenses and inventory	15.8	10.3
Marketable securities related to the endowment fund and plant fund (related to the bond issuances)	2,013.6	1,966.1
Capital assets, including land, buildings and major renovations, equipment, library materials, leashehold improvements and intangible assets as well as assets under development	2,039.3	1,913.2
Long term receivables related to capital and research	1,187.5	1,090.7
TOTAL	6,064.0	5,698.7

# **Reporting Period**

# Year Ended April 30, 2023

Total combined assets, liabilities and net assets include the Operating (Unrestricted) Restricted, Plant and Endowment Funds.

#### **Total Combined Liabilities and Net Assets**

2023: \$6.06 billion (2022: \$5.69 billion)

(in millions of dollars)

36



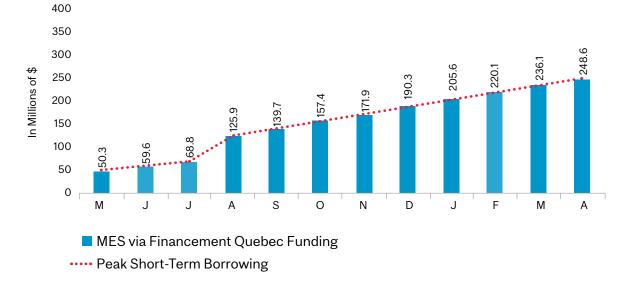
# Net cash position

(Financial Statement note 7)

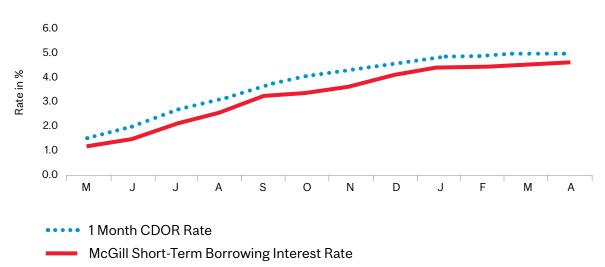
The cash position as at April 30, 2023, excluding short-term investments of \$308.4 million (2022: \$140.9 million), was \$45.9 million (2022: \$134.4 million). The decrease is mainly due to the transfer of cash to short-term investments and marketable securities.

The Board of Governors has authorized a maximum of \$400 million in bank borrowings from available credit facilities totaling \$545 million, of which none had been used as at April 30, 2023 (none as at April 30, 2022).

There are \$248.6 million in short-term borrowings from Financement-Quebéc related to capital projects included in bank indebtedness at an average rate of 3.63%, as compared to \$36.2 million one year earlier at an average rate of 0.81%.







#### 39

#### Marketable securities at market value

(Financial Statements, Note 17)

Total marketable securities amount to \$2,013.6 million (2022: \$1,966.1 million) and include \$1,846.8 million (2022: \$1,815.3 million) relating to endowment investments.

Of this total, \$166.6 million (2022: \$150.6 million) consists of \$70.5 million relating to an investment purchased from proceeds of the 2002 McGill Bond issue of \$150 million and \$96.1 million relating to the 2016 McGill 40-year bond of \$160 million and the 2020 McGill 30 year bond of \$90 million. The investment from the proceeds of the 2002 bond issuance is expected to yield \$85.7 million at maturity in 2029. The investment proceeds will be reinvested to align with the maturity of the bond issuance in 2042. The total endowment assets managed as part of the McGill Investment Pool amount to \$1,902.4 million (2022: \$1,819.2 million), including the \$1,846.8 million in marketable securities mentioned above (see Section Endowment Gifts, page 59). The following chart outlines the significant assets included in the \$1,902.4 million.

# Market Value of Endowment Assets as April 30 (\$ millions)

2023

\$1,902.4

Total

\$1,734.2

MARKETABLE SECURITIES

\$68.9

CASH & SHORT-TERM INVESTMENTS

\$99.3 UNREALIZED

APPRECIATION

2022

\$1,819.2

Total

\$1,817.7

MARKETABLE SECURITIES

\$12.5

CASH & SHORT-TERM INVESTMENTS

(\$11.0)

UNREALIZED LOSS





# Capital assets

(Financial Statements, Note 6)

Total net capital assets amount to \$2.039 billion (2022: \$1.913 billion) and include various asset categories.

Additions during the year amounted to \$307.3 million (2022: \$301.5 million) as undernoted:

	2023	2022
Buildings and renovations, including major projects at the following buildings: Stewart Biology, Leacock, Duff Medical, Centennial Centre, Bronfman and McIntyre Medical among others under \$5.0 million each	85.3	127.3
Equipment and intangibles, including scientific, computing, furniture and office, audiovisual, specialized, mechanical equipment, as well as network communications	191.5	145.4
Library books	25.3	22.7
Land and Leasehold improvements	4.7	5.6
Other Assets (vehicles)	0.5	0.5
TOTAL	307.3	301.5

The majority of the funding for capital projects is from the Québec Government, the Federal Government, and the Canada Foundation for Innovation (CFI). Other expected sources of funding include future gifts and capital grants to be applied to existing building costs. These amounts are temporarily financed by short-term bank borrowings.

A total of \$19.0 million (2022: \$19.1 million), is expected from future commitments on buildings including the Montreal Neurological Institute (MNI), the Bronfman Building, Faculty of Law renovations and the Dietetics and Human Nutrition Lab.

In addition to the above, revenue-generating projects (such as residences, parking, etc.) are expected to generate annual capital and interest repayments for its share of the \$150 million 2002 bond debenture issue. As at April 30, 2023, a total of \$103.9 million (2022: \$106.5 million) is expected to be recovered from revenue-generating units, including the three former hotel acquisitions since 2002 which are used as student residences.

The following chart depicts two years of outstanding sources of funding for capital asset spending.

# Sources of funding for Capital Assets spending (\$ millions)

2023 <b>\$676.3</b> Total	2022 <b>\$468.3</b> Total
<b>\$355.9</b> MES	<b>\$178.5</b> MES
\$103.9 REVENUE GENERATING UNITS	\$106.5 REVENUE GENERATING UNITS
\$19.0 FUTURE GIFTS	<b>\$19.1</b> FUTURE GIFTS
<b>\$194.5</b> FUTURE GRANTS	<b>\$164.2</b> FUTURE GRANTS

41

#### **Current liabilities**

(Millions of dollars)

	2023	2022
Accounts Payable and accruals including amounts due to supplies, payroll accruals and deductions at source remittances.	278.7	282.2
<b>Unearned revenues</b> for tuition and fees for the summer session, deposits for student housing and deferred grants.	58.8	44.9
<b>Current portion of long-term debt</b> expected to be partially financed by MES in Fiscal 2022.	74.9	78.1
TOTAL	\$412.4	\$405.2

In 2001, McGill created a pay equity plan in accordance with the Pay Equity Act and posted the results of the exercise on November 21, 2001. The required pay equity adjustments were paid in five installments between 2001 and 2005.


In 2002, several McGill employees represented by MUNACA made complaints regarding the 2001 pay equity results with the Pay Equity Commission. Although the complaints were filed after the applicable time period, in 2004, the Pay Equity Commission notified the University of its decision to investigate the pay equity exercise as its own initiative. Subsequently, McGill and MUNACA entered into a conciliation process with the Pay Equity Commission in order to arrive at an agreement concerning the implementation of the pay equity exercise on November 21, 2001, specifically with respect to the method of analysis used at the time of implementation of pay equity. As a result of reaching an agreement, the required retroactive pay equity adjustments were paid between February 2014 and May 2016. The payments during this time period covered the adjustments required from the 2001 and 2005 pay equity audits as required by law.

The following pay equity audit was completed in December 2010 and the results were posted in accordance to the Pay Equity Act on March 31, 2016 and June 29, 2016. Complaints were filed by unions and employees. The University had produced the December 2015 pay equity audit and results were posted in accordance to the Pay Equity Act on December 21, 2016 and on March 24, 2017. Again complaints were filed by unions and employees.

The complaints filed on the 2010 and 2015 pay equity audits did not result in an agreement through the conciliation process with the Pay Equity Commission and the one of the participating unions, MUNACA. Consequently, the retroactive pay equity adjustments for four (4) MUNACA positions (PED 119, PED 156, PED 190 and PED 194) are suspended. In 2018, the CNESST initiated an investigation and rendered a decision on February 22, 2022. This decision has been appealed by multiple parties (the University, MUNACA/PSAC and an individual plaintiff) with the Tribunal administratif du travail. The first day of hearing was scheduled on August 2, 2022 but it was postponed. The Tribunal is waiting for documents from MUNACA to clarify their position before proceeding with the hearing. Therefore, the hearing dates are still to be determined.

The *Projet de loi 10* sanctioned in April 2019 amended the Pay Equity Act. The Act amends the date on which required adjustments from a pay equity audit become payable, making each adjustment payable as of the date of the event leading to the adjustment, and specifies the terms and conditions of payment of the adjustments. Pay equity adjustment payments bear interest as of 90 days from the posting of a pay equity audit. The Act requires certain employers who decide to conduct a pay equity audit alone to carry out a participation process. It also requires the employers to report to the bargaining units on the process when posting the result of the audit.

Due to the pending TAT hearing and the 2015 CNESST investigation, McGill has requested to postpone the 2020 pay equity audit until the TAT renders its decision for 2010 and the 2015 CNESST investigation is completed. The results of the hearing and investigation are crucial to McGill's pay equity plan and must be evaluated prior to the next pay equity audit.



#### **Deferred contributions**

(Financial Statements, Notes 9 and 10)

Restricted contributions/revenues are deferred until the matching expense is incurred. In the case of restricted contributions received for non-capital expenses, the total deferred contribution as at April 30, 2023 amounted to \$917.6 million (2022: \$899.4 million). These revenues will be recognized in the future when the associated non-capital expenditure is incurred and reflects an overall decrease in research revenue inflows during the year.

With respect to deferred capital contributions, the April 30, 2023 total was \$1,283.5 million (2022: \$1,177.7 million) and reflects increased spending on Capital Assets. These revenues will be recognized in the future as the underlying assets are amortized annually.

## Long-term debt

(Financial Statements, Note 11)

Total MES issued debt decreased by a net \$51.7million (2022: net increase of \$73.3 million) as a result of new Financement Québec Promissory Notes issued by MES totaling \$26.5 million (2022: \$150.0 million). This was used to partially repay matured bonds and repayment of previously issued notes totaling \$78.2 million (2022: \$76.7 million).

# Long-term liabilities - Employee future benefits

(Financial Statements, Note 12)

These include pension obligations that have been confirmed by independent external actuaries of \$65.7 million (2022: \$43.0 million), and post-employment benefits of \$90.7 million (2022: \$84.7 million).

The increase in the pension obligation is largely related to the downturn in the markets on April 30, 2023.

The most recent actuarial valuation of the pension plans for funding purposes was at December 31, 2022 and the next required valuation must be no later than December 31, 2025.

44

#### **Net Assets**

(Financial Statements, Note 13 and 14)

Net assets in a not-for-profit environment represents capital which is invested in assets and/or surpluses (deficits) pertaining to core missions. GAAP classifies net assets in various categories according to any restrictions imposed on future spending, including Invested in Capital Assets, Externally Restricted, Internally Restricted, and Unrestricted.

- The Invested in Capital Assets represents the accumulated amounts contributed to the University for the purpose of acquiring long-term capital assets.
- Externally and Internally Restricted balances are amounts available for future purposes and are affected by the nature of the restriction imposed by external or internal parties.
- Unrestricted Net Assets balances represent the total amount of accumulated surpluses (deficits), assuming all internally restricted balances are spent in the future.

2023	2022
279.2	294.7
1,822.3	1,739.5
136.9	121.8
(385.7)	(344.5)
\$1,852.7	\$1,811.5
	279.2 1,822.3 136.9 (385.7)

Of the total net assets above, the University's GAAP Unrestricted (Operating) Net Assets are undernoted (\$millions)

	2023	2022
Unrestricted deficit	(385.7)	(344.5)
Internally Restricted Net Assets	75.3	62.4
Unrestricted Net Assets	(310.4)	(282.1)

The above unrestricted net assets have been affected by the following GAAP liabilities:

	2023	2022
Vacation Accrual	39.2	36.6
Pension Obligation	65.6	43.0
Post-employment benefits	90.8	84.7
TOTAL	\$195.5	\$164.3

Once the GAAP liabilities are removed the "financed" accumulated deficit is \$114.9M (2022: \$117.8M).

# Overall Sources of Revenues and Expenses

In accordance with GAAP the presentation outlines revenues and expenses in the line item Excess (deficiency) of revenues over expenses, which do not include inter-fund transfer items. The latter are considered in arriving at the change in the Net Assets balance for each year. Contributions to capital assets and other transfers, including endowment income not available for spending, must be considered when evaluating the change in "operating accumulated deficit"

#### **Total Combined Sources of Revenues**

2023: \$1.66 billion (2022: \$1.58 billion)

	2023	2022
Government of Quebec to fulfill teaching mission	431.8	420.7
Tuition and fees, including domestic, Canadian, international students and self funded programs	389.1	389.1
Government of Canada research and infrastructure grants, including Tri-Agency and CFI	281.4	259.2
Research and infrastructure grants and contracts, recognized to the extent expenses are incurred, including MES, US government grants and other sources	235.3	233.7
Sales of goods and services generated by student housing and hospitality services, bookstore sales, faculty programs, community services (ex. School of continuing studies, Executive Institute, Dental clinic), student services, such as athletics and health services	144.4	126.7
Investment and interest income from endowment income distribution and contributions to operations as well as unrealized gains and losses on investments.	103.3	83.0
Gifts and bequests	75.7	66.8
TOTAL	1,661.0	1,579.2

#### **Total Combined Sources of Expenses**

**2023:** \$1.68 billion (2022: \$1.56 billion)

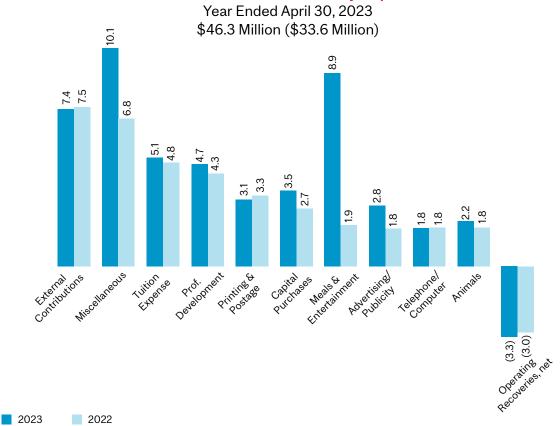
	2023	2022
Academic salaries, teaching and research	408.0	394.0
Admin & support salaries, teaching and research	336.4	312.4
Student salaries and aid	216.6	202.8
Benefits	143.0	129.7
Non-salary expenses, including amortization, materials & supplies, interest, building occupancy, travel and others	571.8	516.6
TOTAL	1,675.8	1,555.5
(Deficiency) Excess of revenues over expenses before interfund transfers	(14.8)	23.7

Total Compensation and student support amounted to \$1,104.1 million (2022: \$1,038.9 million). This represents 65.9% (2022: 66.8%) of total expenditures, excluding inter-fund transfers.

# Fund by Fund Sources of Revenues and Expenses and Interfund Transfers

	Unrestricted (Operating) Fund	Restricted Fund	Plant Fund	Endowment Fund	Total
Total Revenues	1,025.9	501.9	133.2	-	1,661.0
Total Expenses	(966.1)	(484.1)	(225.6)	-	1,675.8
Excess (deficiency) of revenues over expenses before the undernoted	59.8	17.8	(92.4)	-	(14.8)
Interfund Transfers (out) in	(88.2)	(17.8)	76.8	85.2	56.0
Increase (Decrease) in Net Assets	(28.4)	0.0	(15.6)	85.2	41.2

#### Combined "Other Non-Salary Expenses"



49

#### Sources of Revenues

## Total Grant revenue - all sources

Grant revenue used to support the teaching and research mission of the University totaled \$924 million in 2023 (2022: \$887 million), which represents 56% (2022: 56%) of total revenues.

Per GAAP, research revenue is recorded to the extent that research operating and amortization expenses are incurred. The following table outlines grant revenues from the various sources, whether operating (unrestricted), restricted, or capital in nature.

			2023		
Purpose	Quebec	Canada	US	Other Sources	Total
Operating	431	-	-	-	431
Capital	85	30	-	-	115
Indirect Costs (Operating)	-	33	-	-	33
Research (Restricted) Grants	45	198	13	42	298
Other Restricted Grants	24	21	-	2	47
Total:	585	282	13	44	924

			2022		
Purpose	Quebec	Canada	US	Other Sources	Total
Operating	421	-	-	-	421
Capital	82	23	-	-	105
Indirect Costs (Operating)	-	32	-	-	32
Research (Restricted) Grants	36	181	11	46	274
Other Restricted Grants	28	22	-	5	55
Total:	567	258	11	51	887





#### a) Operating grants

These include amounts received from MES to operate the University and are based on a valuation of the total student population reported during the year. Other annual operating grants include amounts for research support, and specific initiatives. As part of the calculation of the operating grant, MES reduces the grants for any recoveries or "supplements" charged (and collected) by the universities from Canadian and International students. Certain students are exempt from being charged supplements due to international treaty agreements or other regulations in force. The supplements "returned" to MES in fiscal 2023 total \$39.4 million (2022: \$36.4 million) and \$26.0 million (2022: \$23.8 million) for Canadian and International students, respectively.

Starting in fiscal 2019-2020, all international students are deregulated, as well as  $2^{nd}$  cycle graduate non-thesis programs.

In addition to the above supplements, MES also "claws-back" \$12.2 million (2022: \$11.4 million) in student aid contributions, indirectly collected via tuition fees. These amounts are accumulated and distributed by the Province's financial aid system.

#### b) Capital grants

These consist of annual or specific grants received by the University. In fiscal 2023 McGill University was granted \$104.9 million from capital and deferred maintenance grants, a decrease of \$26.4 million over fiscal 2022, representing a gradual return to normalized allocations, following a catch up in Fiscal 2021.

GAAP requires the deferral of grants in order to match future capital/amortization expenses and includes the portion of prior year awards, and which are recognized in the year to match amortization expenses. Accordingly, the level of Capital grants recorded is in excess of amounts received in order to match the annual amortization expense.

#### c) Federal Research Support Fund (RSF)

(formerly known as the Indirect Costs Program)

The RSF was introduced in 2003 as part of the federal government's strategy to support Canadian institutions in research and development. The RSF has a 2022-23 budget of \$368.7 million, including incremental project grants of \$58.8 million and research security notional grants of \$24.7 million, and supports 142 postsecondary institutions across the country. The RSF compensates universities for costs associated with their research enterprise. Grant amounts are based on the funding received by researchers from the Tri-Agency agencies - the Canadian Institutes of Health Research (CIHR), the Natural Sciences and Engineering Research Council (NSERC) and the Social Sciences and Humanities Research Council (SSHRC).


Over the past several years, McGill's share has remained stable between 7-8% and is expected to remain at this level over the next three years. In fiscal 2023, McGill's RSF grant was \$32.9 million less the amount distributed to affiliated hospitals of \$9.8 million. This amount represents 21.1% of the direct cost of research.

The net amount retained by McGill will vary depending on where the research activity is actually carried out in those years when the three-year average is calculated.

#### Federal Research Support Grant

	2023	2022
Federal Grant	32,901	32,019
Amount Remitted to Hospitals	(9,773)	(9,366)
Total:	23,128	22,653

SOURCE: MCGILL FINANCIAL SERVICES





#### d) Research grants and contracts

McGill is considered one of Canada's top research intensive universities. Annually, the University attracts research grants and contracts from various governments, foundations, corporations, and other sources. The overall research activity is generally summarized in two main streams: direct research grants and contracts and infrastructure grants.

The direct research grants and contracts are primarily characterized by annual grant awards from the federal tri-agency, provincial granting councils, or other grant sponsors from Canada or other countries. Since the early 2000s, both the provincial and federal levels of government have also created new pools of resources to fund research infrastructure: Canada via the Canada Foundation for Innovation (CFI), and Québec through various matching programs.

#### e) Other restricted grants

In order to support research activities, both the federal and provincial governments have awarded McGill students with scholarships and other support. Specifically, the federal government awarded approximately \$19.5 million (2022: \$18.7 million) while the provincial government awarded \$2.0 million (2022: \$3.1 million) for similar purposes. In addition, the provincial government funded other activities and programs, including \$6.2 million (2022: \$5.9 million) for teaching costs in the affiliated hospitals, and \$11.4 million (2022: \$17.6 million) for strategic mandates, bursaries for abroad, and other restricted activities.

# Research and Restricted Funding

Direct funded research totaled \$321.0 million (2022: \$299.6 million), including \$53.4 million (2022: \$46.0 million) in infrastructure grants, \$41.7 million (2022: \$45.6 million) from other grant sponsors and \$23.5 million (2022: \$25.3 million) in contracts.

The largest sponsors of restricted grants (including those relating to research above) continue to be the federal and provincial governments. Together, they account for \$287.7 million (2022: \$268.0 million) of the total in grants and contracts.

The following chart outlines the total restricted research grants and contracts generated for either research or other restricted purposes (e.g. aid) over the last three years:

#### **Summary of Restricted Grants & Contracts**

(including research and other) (\$ millions)

2023	2022
<b>\$369.2</b>	<b>\$356.0</b>
Total	Total
<b>\$218.9</b>	<b>\$203.7</b>
CANADA	CANADA
<b>\$68.8</b>	<b>\$64.3</b>
QUEBEC	QUEBEC
<b>\$12.8</b> UNITED STATES	<b>\$10.9</b> UNITED STATES
\$43.9	\$50.4
OTHER	OTHER
SPONSORS	SPONSORS
<b>\$24.8</b> CONTRACTS	<b>\$26.6</b> CONTRACTS

53




As outlined earlier, research revenue recorded using the deferred method is recognized only to the extent expenses are incurred. In the year grants are awarded, these associated revenues are either spent or deferred as "deferred contributions". The following table highlights total research revenue awarded in both fiscal years:

Awarded Basis - Research Revenues (\$ millions)	2023	2022
Federal Government:		
Tri-Agency	107.1	115.2
CFI	41.5	56.1
Canada Research Chairs	29.0	29.4
CFREF	10.5	16.9
New Frontiers in Research Fund	3.7	2.7
Innovation, Science and Economic Development	-	3.4
Other	15.9	14.1
Public Health Agency	11.5	(2.6)
CRCEF	-	(1.5)
	219.0	233.7
Quebec Government:		
CFI	17.2	41.4
FRSQ/FRQNT/FQRSC	32.9	24.4
Other	12.8	19.5
	62.9	85.4
Canadian Foundations & Associations	28.2	25.0
Contracts	22.7	28.3
Other	28.4	28.0
	79.3	81.3
Total:	361.2	400.4

#### Other Restricted Funds

In addition to restricted grants and contracts recognized and included on the previous page, total research and other restricted funding is supplemented by other sources of revenues, including investment income of \$66.2 million (2022: \$68.5 million), restricted gift of \$60.0 million (2022: \$51.5 million), and other sources totaling \$6.6 million (2022: \$6.1 million). Total sources of revenues available for restricted and research purposes amounted to \$502.0 million (2022: \$482.1 million).

On a GAAP basis, overall restricted expenses amount to \$484.1 million versus \$466.1 million in the prior year, prior to inter-fund transfers relating to capital assets of \$23.3 million (2022: \$21.1 million). Under GAAP, capital assets are capitalized and amortized over the economic lives of the associated assets. As a result, the associated restricted grant revenue is deferred as Deferred capital contributions and recorded as income annually over the life of the asset in order to match the annual amortization expense.



#### **Tuition and fees**

The second largest source of revenue for the University is tuition and fees totaling \$389.1 million (2022: \$389.1 million), which accounts for 23.4% (2022: 24.6%) of total revenue.

Tuition is derived from both credit courses (i.e. students are funded by the province) and non-credit courses, which are considered to be self-financing and the University is free to charge what the market will bear. In addition to tuition, the University charges fees for various services and activities, and is included in the following chart.

#### **Tuitions and Fees**

(\$ millions)

2023 **\$389.1** Total

**\$50.3** QUEBEC

\$69.8 CANADIAN

\$182.5 INTERNATIONAL (i)

> \$16.6 SELF-FUNDED PROGRAMS

\$4.9 NON-CREDIT COURSES

\$43.4 ADMINISTRATIVE FEES

\$21.6 STUDENT SERVICES & ATHLETICS <sup>2022</sup> \$389.1

**Total** 

**\$48.2** QUEBEC

\$68.2 CANADIAN

\$188.1 INTERNATIONAL (i)

> \$17.5 SELF-FUNDED PROGRAMS

\$4.1 NON-CREDIT COURSES

\$41.8 ADMINISTRATIVE FEES

\$21.2 STUDENT SERVICES & ATHLETICS

(i) Including \$160.7 million (2022: \$165.8 million) of deregulated fees charged to undergraduate students.





# **Fundraising Activities**

During the fiscal year a total of \$112.3 million (2022: \$164.1 million) was received, including gifts in kind.

The following chart illustrates all gifts and bequests revenue including endowment gifts of \$36.2 million (2022: \$35.9 million) over the last two years:

# Gifts & Bequests

(\$ millions)

2023

\$112.3

Fundraising Activities

**\$36.2** ENDOWED GIFTS

\$60.0

RESTRICTED DONATIONS

\$9.6
UNRESTRICTED DONATIONS

\$6.5 DONATIONS FOR CAPITAL GIFTS 2022

\$164.1

Fundraising Activities

\$35.9 ENDOWED GIFTS

> \$51.5 RESTRICTED DONATIONS

> > \$8.8

unrestricted donations

\$67.9 DONATIONS FOR CAPITAL GIFTS

Fundraising activities including philanthropic research amount to \$159.4 million (2022: \$206.6 million).

#### **Endowment Gifts**

All donations received for endowed purposes are invested by the Endowment Fund and include specific spending restrictions, as per the wishes of the donors. McGill's current policy is to distribute 4.0%, as approved by the Board of Governors, of investment earnings to the beneficiaries of the Endowments. In fiscal 2023, \$72.4 million (2022: \$69.2 million at 4%) was distributed, based on an MIP unit rate of \$16.58 (2022: \$16.25).

Overall, the total change in the Endowment (net of Distributions and fees) resulted in a 4.7% increase (2022: 3.9% decrease) in the fund. Of the total, 2.0% (2022: 1.9%) was generated from new endowment gifts received in the year.

Also, as at April 30, 2023, the accumulated unspent investment income, held as part of Endowment Assets amounted to \$424.9 million (2022: \$503.0 million) and represents 5.9 times (2022: 7.3 times) the current annual distributions.

The table below outlines the overall growth in McGill's Endowment Net Assets.

(¢ millions)	2023		2022	
(\$ millions)	2023		2022	
Opening Book Value	1,807.7		1,648.6	
Unrealized Gain in Market Value	(11.0)		221.4	
Opening Market Value	1,796.7		1,870.0	
New Gifts Received	36.2	2.0%	35.9	1.9%
Net Income Realized	2.8	0.2%	179.2	9.6%
Net Income Distributed (Net of capitalizations)	(58.6)	(3.3%)	(54.7)	(2.9%)
Transfer to Other Funds, excluding Trusts	(5.5)	(0.3%)	(1.3)	(0.1%)
Realized (Decrease) Increase in Assets	(25.1)	(1.4%)	159.1	8.5%
Unrealized Gain (Loss) in Market Value	110.4	6.1%	(232.4)	(12.4%)
Total Increase (Decrease) in Fund Value	85.3	4.7%	(73.3)	(3.9%)
Closing Book Value	1,782.6	99.2%	1,807.7	100.6%
Unrealized Gain (Loss) in Market Value	99.4	5.5%	(11.0)	(0.6%)
Closing Market Value	1,882.0		1,796.7	

SOURCE: MCGILL FINANCIAL SERVICES

### **Deferred Maintenance - Campus Renewal**

The current estimate of McGill's total deferred maintenance (DM) inventory is \$1.38 billion<sup>1</sup>. The building condition assessment is a cyclical exercise and each asset (building or other physical infrastructure) is assessed once every five years. Fiscal 2024 will be the fifth year of the five-year cycle underway.

Deficiencies identified as part of these assessments are reviewed once a year to identify those that have been corrected through capital projects. Between the first condition assessment in 2013 and summer 2022, \$197 million of deficiencies were addressed through capital projects (316 projects for a total investment of \$610 million).

In FY22, civil infrastructure was added to the inventory of physical assets and deficiencies. Civil works include roadways, steps, and any exterior paved surfaces; underground piping such as potable water distribution, and rain and sanitary drainage; central power distribution; service tunnels; septic tanks; and manholes. Including civil infrastructure has added \$63 million to the University's deferred maintenance inventory.

Campus renewal also includes projects that are not part of the assessment of the deferred maintenance deficit, such as lab, classroom or other space upgrades. As of the end of FY23, close to 200 projects were in progress, in addition to 125 that were being assessed or were on hold.





#### **Funding**

Applicable in Fiscal 2022-2023, McGill's annual allocation, as established through the *Plan quinquennal des investissements universitaires* (which includes but is not restricted to funding for deferred maintenance), was set at \$102.8 million, down from \$131.4 million the previous year, including an envelope of \$1.8 million dedicated to the conservation of heritage buildings.

McGill must still contend with a high Facilities Condition Index<sup>2</sup> (FCI). McGill's FCI stands at 27.3%, down from 29.6% a year ago. The FCI for McGill's civil infrastructure stands at 79.5%, compared to 26.4% for buildings. As of May 2023, the total theoretical replacement value of McGill's physical infrastructure was \$3.2 billion (including civil infrastructure and construction costs adjusted to reflect current market costs<sup>3</sup>).

As mentioned previously, a more important contributor to the FCI increase is the fact that unaddressed deficiencies get worse and therefore costlier to correct, especially as the costs of materials and labour have soared in recent years. Though McGill has increased its project management resources, the highly-competitive labour market continues to have an impact on the availability of contractors and consultants (engineers, architects), their levels of participation in the University's calls for tenders and in the value of the bids they submit (often 15 to 20 per cent higher than the University's estimate<sup>3</sup>).

<sup>&</sup>lt;sup>1</sup> This figure is obtained by adding a 40 per cent correction factor to the current deficiency cost of \$875 million (\$830 million for buildings plus \$45 million for civil infrastructure) to reflect other known costs associated with project execution. An additional \$150 million to cover DM issues identified by the evaluators but which require further studies remains an approximation and is added, for a total of \$1.38 billion.

<sup>&</sup>lt;sup>2</sup> The Facilities Condition Index (FCI) is the ratio of the value of deferred maintenance to building replacement value. An FCI over 15 per cent is considered "serious".

<sup>&</sup>lt;sup>3</sup> As per the Société québécoise des infrastructures, the construction price index for the institutional market in Québec has increased by 23.7% between the first quarter of 2020 and the first quarter of 2023.

## Master Plan Implementation Updates

#### Spring 2023

Following approval of the Master Plan by the Board of Governors in May 2019, Campus Planning and Development has been actively pursuing several activities in support of its implementation:

Space Allocation Directive: McGill has adopted a directive that will ensure the effective, efficient and equitable allocation of University Space resources. This directive allows space use to be aligned with strategic goals and best practices while also supporting reporting and compliance requirements. The experience and lessons learned from the New Models of Work Pilot Project are being integrated into selected post-pandemic space optimization projects.

Revision of McGill's by-law 95-039: A planification concertée process, launched fall 2021 with the City of Montreal to update the urban planning framework for the University is in progress. Working with a diverse team of professionals, this revision of the existing regulatory context will enable McGill to more effectively pursue the objectives and transformative initiatives identified in the Master Plan. Completion of this initiative, including the required public consultation exercise, is expected in early 2025.

Indigenous Representation on Campus: In support of the calls to action identified in the Provost's Task Force on Indigenous Studies and Indigenous Education, Indigenous physical representation is being pursued through ongoing collaboration with the Office of Indigenous Initiatives and the broader Indigenous community at McGill on specific projects and planning initiatives.

Monitoring and Governance: The Architecture and Planning Advisory Panel and Facilities' internal Design Review Committee continues to meet to review selected projects to ensure their integration into McGill's heritage and architectural landscape. The University Capital Priorities Working Group (UCPWG) is actively prioritizing large, planned projects to ensure their alignment with McGill's capital spending plan.

Real Estate Strategy: Implementation of the real estate strategy defined in the Master Plan is ongoing with the objective to dispose of 16,200 gross square meters of assets by 2033. Financial models to monetize the downtown residence portfolio are being explored and the development of strategies to monetize staff housing at the Macdonald Campus including the Maple Street properties is to be launched.

Specific Development Projects: In keeping with the Master Plan and approved recommendations of the UCPWG, several specific transformations and interventions are being implemented as capital projects. Key projects include:

- New Vic
- Fiat Lux
- Collections Management Facility
- Macdonald Engineering Workshops and Macdonald Harrington Retrofit
- Research and Innovation Pavilion at Macdonald Campus
- McGill Space Institute
- Centre of Excellence for Neurological Disorders
- Sports Science Institute (SSI)
- Centre of Excellence in Agriculture at Macdonald Campus











#### 64

# Update on the New Vic Project

June 2022 - June 2023

#### All New Vic Project approvals obtained and zoning finalized

After the Quebec government approved the New Vic *Dossier d'affaires* (business plan) and confirmed its financial contribution of \$620M, McGill's Board of Governors authorized the New Vic Project to proceed to the Construction Phase on October 6, 2022.

Following the Office de consultation publique de Montréal Commission's recommendations on the Royal Victoria Hospital (RVH) adaptive reuse project, Montreal City Council approved two municipal bylaw amendments to enable the requalification of the former RVH site. These bylaw amendments came into force on January 6, 2023, allowing the transformation of heritage buildings and new construction on the New Vic Project site to proceed as planned.

#### Tripartite Agreement reached between McGill, the SQI and the City

In Fall 2022, the *Société québécoise des infrastructures* (SQI), McGill and the City of Montreal reached a Tripartite Agreement that establishes the roles and responsibilities of each partner for redeveloping the former RVH site, including the New Vic portion. The Agreement covers topics such as land transfers, rights of way, the development and maintenance of public spaces, and other short and long-term commitments in relation to the vocation, accessibility, mobility and management of the site. Notably, the Tripartite Agreement also provides for the SQI and McGill to transfer land to the City for a roundabout that will allow a new public bus route to run along University Street.


#### **Construction Update**

Progress continues on decontamination and interior demolition work begun in January 2022.

In July 2022, Pomerleau was awarded a preliminary mandate to establish the New Vic Project costs, schedule and breakdown of work packages and subsequently was awarded the Construction manager mandate, which officially began on April 3, 2023.

A mandate was awarded for the demolition of certain pavillions to make room for the new construction. In accordance with McGill's commitment to reuse or recycle non-contaminated demolition materials, some limestone cladding will be reintroduced into the new construction, and the rest will be ground up and reused as fill.

An Archeological Plan was developed for the former RVH site and, as part of that plan, a Panel of expert archeologists is recommending archeological techniques to implement on different areas of the site before any excavation work is undertaken.



#### Final review before New Vic Project design completed to 100%

On June 9, 2023, the New Vic Project Team began its final review of the Project's design documents in preparation for Diamond Schmitt/Lemay-Michaud Architects to submit New Vic Project plans and specifications at 100% design completion. The design includes a subset of New Vic Project classrooms fit out with Indigenous-themed designs, informed by ongoing engagement with internal and external Indigenous community representatives. The New Vic design will be complemented by commissioned public works of art, with a portion of the budget reserved for Indigenous-themed public artwork.



# Update on the Fiat Lux Project

#### **Design Advancement**

Following the 30% level of design advancement in summer of 2022, the project design was further reviewed and coordinated with internal and external stakeholders. In collaboration with the new Trenholm Dean of Libraries, targeted program and design adjustments were incorporated in the fall of 2022. The 60% level of design advancement was achieved in early 2023. Following completion of the 60% design stage, a substantive value engineering and review process was undertaken from March to June 2023. This process led to total project cost reductions in the order of 10% based primarily on construction cost and project schedule optimizations.

#### **External Approvals Process**

As part of an ongoing review and approvals process with the *Ville de Montréal* (VdM) and with the *Ministère de la culture et communications* (MCC), a carefully structured process of design review and commentary was undertaken with the MCC, leading to refinements and overall alignment on project design. The project is now continuing the next steps of the city review process to determine if VdM requirements will necessitate modifications to the project design.

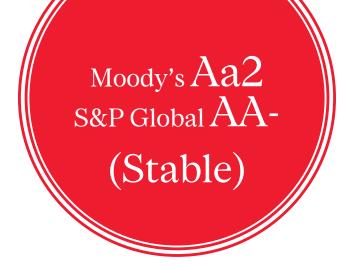
#### McGill Governance Approval and Related Projects

In December 2022, the Board of Governors approved to extend the design phase of the Fiat Lux Library Project from 60% to 100% of the design and plans and the completion of the *Dossier d'affaires*. The project anticipates completion of the design and plans and the *Dossier d'affaires* in early 2024. Subject to McGill governance approval, the submission of the *Dossier d'affaires* to government and pre-construction department relocations will not start until all sources of funding are confirmed. In addition, the McGill University Collections Centre project in Valleyfield is an integral element to the Fiat Lux Project vision. As a key component it has advanced with the automated storage and retrieval equipment having been installed.

#### **Next steps**

Next steps will focus on completion of the *Dossier d'affaires* and completion of the 100% design documents.





## McGill Bond Rating

Moody's Investor Services reaffirmed an Aa2, Stable rating in March 2023. Moody's confirmed that the University continues to hold premier status in the Province of Québec and a dominant national and international market presence. The University's financial profile also benefits from generous donor support and an improved provincial funding environment for post-secondary institutions in Quebec. It also cites McGill's successful navigation of operating pressures stemming from the pandemic. It considers McGill to be one of Canada's most prominent and internationally renowned institutions and cites the following factors for the rating:

- Excellent brand and strategic positioning supported by international reputation.
- Substantial wealth with cash and investments surpassing \$2 billion, with good future growth potential.
- Leverage supported by provincial debt service subsidies.

S&P Global Rating Service reaffirmed an AA- (stable) rating in February 2023 and a continued stable outlook. While the pandemic continues to present a risk to McGill's credit profile, McGill's excellent student demand and research profiles have remained extremely strong. The following opinions support the rating:

- Provincial support that is stable and consistent with the likelihood of extraordinary support from the Provincial government in the event of financial distress.
- McGill's healthy student demand and stable operating grants will help the university sustain its financial metrics.

# **Outlook**

As McGill enters its third century, it continues to fulfill its mission and embrace the principles and values of academic freedom, integrity, responsibility, equity, and inclusiveness. There are many partners that guide and help us achieve our mission: our Board of Governors and its subcommittees, federal and provincial governments, financial institutions, and our expert advisors.

With the COVID-19 crisis behind us, McGill has safely resumed on-campus activities since fall 2022. The financial impact of the pandemic has not been as severe as anticipated and as we recover to pre-pandemic levels of activity managing our expenditures strategically is paramount.

The funding received from the Federal and Provincial governments is critical, however given the increased interest rates and inflation, achieving a balanced budget as required by MES will be challenging. Compensation costs, our most significant expense category, will increase and include our commitment to student aid.

We remain dedicated to our highest priorities, driven by academic and research priorities, notwithstanding financial challenges. A roadmap outlines achieving the highest standards of sustainability, with three established milestones of attaining Platinum sustainability by 2030; zero-waste by 2035; and carbon neutrality by 2040.

The Equity, Diversity and Inclusion (EDI) strategic plan anchors on five major themes: Student experience, research and knowledge, outreach, workforce and physical space. The plan concretely advances EDI initiatives already underway while seizing new opportunities.

Many initiatives are accomplished through digital solutions, driving operational efficiencies while ensuring a cybersecure environment and contributing to sustainability. The IT Strategic Plan fosters guiding principles to achieve customer satisfaction, cost optimization, revenue generation, risk mitigation and regulatory compliance.

The McGill community remains committed to supporting our faculty and staff, whether on campus or participating from a distance and to supporting and engaging our students in the same high caliber life and learning experience for which our University has become world-renowned.



# Glossary

Accrual: The accrual method of accounting reports revenue when earned (rather than received), and expenses when incurred (rather than paid).

Accumulated Deficit: The total debt (i.e., the sum of the deficits from the unrestricted fund) incurred to support the accumulated spending that is in excess of revenue.

Amortization: Systematic and rational allocation of costs of assets over time when economic benefits of such assets are expected to arise over several accounting periods. Also, for those units required to repay internal loans, it represents the systematic repayment of the debt over the agreed period.

Bequest: A gift given to the university at the time of a person's death as set forth in the individual's last will and testament. Bequests can have a variety of forms including, but not limited to: cash, marketable securities, tangible fixed assets, and consumable commodities. Bequests are classified according to the absence or presence of donor stipulations as unrestricted, temporarily restricted, or permanently restricted.

Budget: An organizational plan stated in monetary terms; functions as a tool to measure revenue and expenditures against expectations.

Calculs Définitifs: Document released by the provincial government confirming the final operating grant of Quebec universities for the fiscal year ended. The document is typically released in the summer of fiscal year ended the prior April. Capital Assets: Assets used in operations, either tangible (e.g., plant, property, equipment) or intangible (e.g., software) that have an initial useful life of more than one year. See also Plant Fund.

Capitalization: Term used in relation to the Endowment Fund when unspent distributed income is reinvested in the Endowment Fund.

CFI: Canadian Fondation for Innovation
CFREF: Canada First Research Excellence
Fund

Conditional grant: 10% of the provincial grant, which can be withheld by the MES if a university runs an annual deficit, based on a predetermined formula (excluding year-end audit adjustments), without providing a plan to return to a balanced budget. This grant is accrued and typically paid subsequent to year-end.

Decapitalization: Term used in relation to the Endowment Fund when previously capitalized distributed income is credited back to the spendable fund.

Deferred Maintenance: The amount of renovation and upgrade required for the University's physical infrastructure. The repairs are serious and urgent innature as preventive maintenance was not performed in prior years. Examples include: upgrading ventilation systems, roof replacements, and building facade replacements.

Deficit: Also known as overdraft; the amount by which a fund's expenses and transfers out exceed revenue and transfers in.

Deregulated: Refers to tuition fees that are set by the University rather than by government regulation.

**Donation:** An act of presenting something as gift, bequest, or contribution, especially to a public institution or charity.

Endowment Fund: Consists of all gifts, donations, and bequests, including those for Chairs, financial aid, and other specific purposes, held in perpetuity and invested to earn a reasonable rate of return over time, while attempting to protect the purchasing power of the original gift. The earned income is distributed according to the University policy in effect, and is spent as specifically designated by the donor.

Forfaitaires: (also called tuition supplements) the additional tuition, above the Québec student tuition, charged to out-of-province Canadians and International students. These amounts are determined by MES annually and the universities remit them back to the Province in exchange for having the students funded through the grant at the level for in-province students.

**FRQNT:** Fonds de Recherche du Québec - Nature et Technologie

FQRS: Fonds de la recherche en santé Québec

FRQSC: Fonds de Recherche du Québec -Societe et Culture

Fund Balance: The difference between assets and liabilities in a fund; also defined as the cumulative results of a fund.

Gift: A resource provided by a donor who enters into the transaction voluntarily and receives nothing other than a token of appreciation in exchange for the resource he/she is providing. Contributions can have a variety of forms including, but not limited to: cash, marketable securities, tangible fixed assets, and consumable commodities. Gifts are classified according to the absence or presence of donor stipulations as unrestricted, temporarily restricted, or permanently restricted. See also Bequest, Contribution, and Donation.

Grant: A monetary award, allowance or subsidy. Indirect costs of research: Institutional costs incurred by the University to support research projects, including items such as infrastructure costs, utilities, computer infrastructure, and administrative support for commercialization of research.

Investment: Refers to an exchange of cash for a less liquid asset that is expected to increase in value beyond the initial purchase price. Investment vehicles include corporate stocks and bonds, government bonds and real estate.

MES: Ministère de l'enseignement supérieur du Quebec.

Plant Fund: Capital projects and assets; including those funds from Québec capital grants, donations, and other sources.

Operating grant: The grant received from the MES in support of the primary mission teaching and research. The preliminary amount is presented in the Règles budgétaires and confirmed in the Calculs définitifs. Also known as the 'subvention de fonctionnement' in French.

Règles budgétaires: Document released by the provincial government describing the preliminary operating grant of Québec universities for the upcoming fiscal year. The document is usually released during the summer of the fiscal year to which it applies.

Restricted Fund: Any fund with stipulations imposed by a sponsor or donor external to the University. A particular project or activity is specified in writing by the donor. These funds also refer to research-related funds from Canadian, Québec and international sources.

# Financial statements of

The Royal Institution for the Advancement of Learning / McGill University

April 30, 2023

Independent Auditor's Report1-	-2
Statement of revenue and expenses	3
Statement of changes in net assets	4
Balance sheet	5
Statement of cash flows	6
Notes to the financial statements	24



DRAFTE NS AT 09/26/2023 La Tour Deloitte 1190 Avenue des Canadiens-de-Montréal Suite 500 Montréal QC H3B 0M7 Canada

Tel: 514-393-7115 Fax: 514-390-4116 www.deloitte.ca

# Independent Auditor's Report

To the Trustees of The Royal Institution for the Advancement of Learning and the Board of Governors of McGill University

# Opinion

We have audited the financial statements of The Royal Institution for the Advancement of Learning / McGill University (the "University"), which comprise the balance sheet as at April 30, 2023, and the statements of revenue and expenses, changes in net assets and cash flows for the year then ended, and notes to the financial statements, including a summary of significant accounting policies (collectively referred to as the "financial statements").

In our opinion, the accompanying financial statements present fairly, in all material respects, the financial position of the University as at April 30, 2023, and the results of its operations and its cash flows for the year then ended in accordance with Canadian accounting standards for not-for-profit organizations.

# Basis for Opinion

We conducted our audit in accordance with Canadian generally accepted auditing standards ("Canadian GAAS"). Our responsibilities under those standards are further described in the *Auditor's Responsibilities for the Audit of the Financial Statements* section of our report. We are independent of the University in accordance with the ethical requirements that are relevant to our audit of the financial statements in Canada, and we have fulfilled our other ethical responsibilities in accordance with these requirements. We believe that the audit evidence we have obtained is sufficient and appropriate to provide a basis for our audit opinion.

# Responsibilities of Management and Those Charged with Governance for the Financial Statements

Management is responsible for the preparation and fair presentation of the financial statements in accordance with Canadian accounting standards for not-for-profit organizations, and for such internal control as management determines is necessary to enable the preparation of financial statements that are free from material misstatement, whether due to fraud or error.

In preparing the financial statements, management is responsible for assessing the University's ability to continue as a going concern, disclosing, as applicable, matters related to going concern and using the going concern basis of accounting unless management either intends to liquidate the University or to cease operations, or has no realistic alternative but to do so.

Those charged with governance are responsible for overseeing the University's financial reporting process.

# Auditor's Responsibilities for the Audit of the Financial Statements

Our objectives are to obtain reasonable assurance about whether the financial statements as a whole are free from material misstatement, whether due to fraud or error, and to issue an auditor's report that includes our opinion. Reasonable assurance is a high level of assurance, but is not a guarantee that an audit conducted in accordance with Canadian GAAS will always detect a material misstatement when it exists. Misstatements can arise from fraud or error and are considered material if, individually or in the aggregate, they could reasonably be expected to influence the economic decisions of users taken on the basis of these financial statements.

As part of an audit in accordance with Canadian GAAS, we exercise professional judgment and maintain professional skepticism throughout the audit. We also:

- Identify and assess the risks of material misstatement of the financial statements, whether due to fraud or error, design and perform audit procedures responsive to those risks, and obtain audit evidence that is sufficient and appropriate to provide a basis for our opinion. The risk of not detecting a material misstatement resulting from fraud is higher than for one resulting from error, as fraud may involve collusion, forgery, intentional omissions, misrepresentations, or the override of internal control.
- Obtain an understanding of internal control relevant to the audit in order to design audit procedures that are appropriate in the circumstances, but not for the purpose of expressing an opinion on the effectiveness of the University's internal control.
- Evaluate the appropriateness of accounting policies used and the reasonableness of accounting estimates and related disclosures made by management.
- Conclude on the appropriateness of management's use of the going concern basis of accounting and, based on the audit evidence obtained, whether a material uncertainty exists related to events or conditions that may cast significant doubt on the University's ability to continue as a going concern. If we conclude that a material uncertainty exists, we are required to draw attention in our auditor's report to the related disclosures in the financial statements or, if such disclosures are inadequate, to modify our opinion. Our conclusions are based on the audit evidence obtained up to the date of our auditor's report. However, future events or conditions may cause the University to cease to continue as a going concern.
- Evaluate the overall presentation, structure and content of the financial statements, including the disclosures, and whether the financial statements represent the underlying transactions and events in a manner that achieves fair presentation.

We communicate with those charged with governance regarding, among other matters, the planned scope and timing of the audit and significant audit findings, including any significant deficiencies in internal control that we identify during our audit.

**•**, 2023

 $<sup>^{\</sup>rm 1}\text{CPA}$  auditor, public accountancy permit No. A128741

**Statement of revenue and expenses** 

Year ended April 30, 2023 (In thousands of dollars)

Notes	2023	2022
	\$	\$
Revenue		
Grants	201 412	250 140
Federal Provincial	281,413	259,148 566,492
United States	585,668 12,757	10,943
Other sources	43,927	50,403
Contracts	24,826	26,627
Tuition and fees	389,060	389,118
Sales of goods and services	144,427	126,700
Gifts and bequests	75,665	66,816
Foreign exchange gain	2,657	2,317
Investment and interest income	100,628	80,615
	1,661,028	1,579,179
		· ·
Expenses		
Salaries and student support		
Academic	408,038	394,004
Administrative and support	336,433	312,408
Benefits	143,001	129,658
Student aid	171,202	158,733
Students	45,390	44,070
	1,104,064	1,038,873
Non-salary		FF 020
Material, supplies and publications	55,566	55,038
Contributions to partner institutions Contract services	61,810	50,690
Professional fees	30,982 27,798	37,998 30,724
Travel	23,691	4,968
Cost of goods sold	16,570	14,431
Building occupancy costs	43,197	32,533
Energy	21,735	19,637
Hardware and software maintenance	18,406	16,911
Amortization of capital assets	181,361	177,223
Interest	42,733	41,640
Bank charges	1,607	1,279
Other non-salary expenses	46,342	33,545
	571,798	516,617
	1,675,862	1,555,490
(Deficiency) excess of revenue over expenses	(14,834)	23,689

**Statement of changes in net assets** 

Year ended April 30, 2023 (In thousands of dollars)

	Notes	Unrestricted	Internally restricted	Externally restricted	Invested in capital assets	Endowments	Total
		\$	\$	\$	\$	\$	\$
Net assets (deficiency), April 30, 2021 Excess (deficiency) of revenue over		(304,051)	128,819	_	213,699	1,808,797	1,847,264
expenses		103,604	3,661	15,947	(99,523)	_	23,689
Pension liability remeasurement*		(49,398)	<del>-</del>	_	_	_	(49,398)
Endowment contributions and gifts in kind Investment loss items reported as direct decrease		_		7	61,429	35,930	97,359
in net assets		_	_	_	_	(107,395)	(107,395)
Net change in internally restricted net assets		(33,604)	31,802	_	(2,175)	3,977	_
Investment in capital assets		(97,294)		(23,934)	121,228	_	_
Other transfers		36,252	(42,449)	7,987	48	(1,838)	
Net assets (deficiency), April 30, 2022		(344,491)	121,833	_	294,706	1,739,471	1,811,519
Adoption of the amendments to Section 3462	2	(8,406)		_	_	_	(8,406)
Net assets (deficiency), April 30, 2022, adjusted		(352,897)	121,833	_	294,706	1,739,471	1,803,113
(Deficiency) excess of revenue over expenses		52,915	4,671	17,863	(90,283)	_	(14,834)
Pension liability remeasurement*		(23,327)	_	_	_	_	(23,327)
Post-employment benefit remeasurement*	12	3,387	_	_	_	_	3,387
Endowment contributions and gifts in kind Investment income (loss) items reported as direct		-	_	_	414	36,223	36,637
increase (decrease) in net assets		_	_	_	(1,022)	48,780	47,758
Net change in internally restricted net assets		(30,776)	35,159		(2,024)	(2,359)	_
Investment in capital assets		(50,606)	_	(23,806)	74,412	_	_
Other transfers		15,578	(24,778)	5,943	2,996	261	_
Net assets (deficiency), April 30, 2023		(385,726)	136,885	_	279,199	1,822,376	1,852,734

<sup>\*</sup> As at April 30, 2023, the accumulated post-employment benefit remeasurement is \$55,094 (\$50,075 as at April 30, 2022) and the accumulated pension liability remeasurement is \$153,824 (\$130,497 as at April 30, 2022).

**Balance sheet** 

As at April 30, 2023 (In thousands of dollars)

	Notes	2023	2022
		\$	\$
Assets			
Current assets			
Cash and cash equivalents		45,944	134,406
Short-term investments	17	308,368	140,906
Receivables	3 and 4	453,557	442,988
Prepaid expenses		14,359	8,597
Inventory	_	1,431	1,749
		823,659	728,646
Marketable securities	ÁΠ	2,013,609	1,966,091
Grants and contracts related to research receivable	17	80,817	104,388
Capital grants receivable	.1	1,104,770	984,080
Loan receivable	5	1,928	2,225
Capital assets	6	2,039,259	1,913,233
capital access		6,064,042	5,698,663
		0,000.,012	370307000
Liabilities			
Current liabilities			
Bank indebtedness	7	248,646	36,210
Accounts payable and accrued liabilities	8	278,632	282,201
Unearned revenue		58,821	44,916
Current portion of long-term debt	11	74,934	78,188
		661,033	441,515
Deferred contributions	9	917,642	899,424
Deferred capital contributions	10	1,283,552	1,177,714
Long-term debt	11	1,192,657	1,240,851
Accrued pension liability	12	65,654	42,985
Post-employment benefit obligation	12	90,770	84,655
	_	4,211,308	3,887,144
Commitments, contingent liabilities	19 and 20		
Net accete			
Net assets Invested in capital assets		270 100	204 706
Externally restricted for endowment purposes	10	279,199 1,822,376	294,706 1,739,471
Internally restricted	13 14	136,885	1,739,471
Unrestricted	14	(385,726)	(344,491)
om estricted	-	1,852,734	1,811,519
	-	6,064,042	5,698,663
		0,007,042	3,090,003

Approved by the Board of Governors	
	, Governor
	, Secretary-General

**Statement of cash flows** 

Year ended April 30, 2023 (In thousands of dollars)

	Notes	2023	2022
		\$	\$
Operating activities			
(Deficiency) excess of revenue over expenses		(14,834)	23,689
Adjustments for:		(14,054)	25,005
Amortization of capital assets		181,361	177,223
Amortization of bond discount		206	210
Amortization of deferred contributions	9	(506,362)	(487,316)
Amortization of deferred capital contributions	10	(95,267)	(79,962)
Change in fair value of investments	15	(7,571)	842
Change in fair value of derivative financial		( )- )	
instruments	15	13,973	4,900
Change in pension liability		(658)	(6,413)
Change in post-retirement benefit obligation		1,096	725
Gain on sale of land		(600)	
		(428,656)	(366,102)
Net change in non-cash working capital items	16	1,818	4,580
Increase in government grant receivable	1	(131,157)	(58,546)
Decrease (increase) in grants and contracts related to		(202/207)	(33/3.3)
research receivable		22,237	(42,416)
Increase in deferred contributions		524,580	562,694
		(11,178)	100,210
Investing activities			
Increase in short-term investments		(167,462)	(25,799)
Proceeds from sale of marketable securities		1,163,326	1,295,140
Purchase of marketable securities		(1,217,246)	(1,217,061)
Decrease in loan receivable		297	1,350
Proceeds from sale of land		600	-
Acquisition of capital assets		(303,081)	(301,649)
/ loquisition of capital assets		(523,566)	(248,019)
		(020,000)	(2:0/015)
Financing activities			
Change in bank indebtedness		212,436	30,690
Issuance of long-term debt		26,533	149,970
Repayment of long-term debt		(78,187)	(76,668)
Deferred capital contributions	10	201,105	152,251
Investment income (loss) reported as direct increase (decrease) in net assets		47,758	(107,395)
Endowment contributions and gifts in kind		36,637	97,359
Endowment contributions and girts in kind		446,282	246,207
		770,202	270,207
Net (decrease) increase in cash and cash equivalents		(88,462)	98,398
Cash and cash equivalents, beginning of year		134,406	36,008
Cash and cash equivalents, end of year		45,944	134,406
	•	- , -	,

## Non-cash transactions

Capital assets additions amounting to 47,224 (42,918 in 2022), included in accounts payable and accrued liabilities, have no cash flow impact.

# The Royal Institution for the Advancement of Learning / McGill University Notes to the financial statements

April 30, 2023

(Tabular amounts in thousands of dollars)

#### 1. Status and nature of activities

The Corporation with the legal name "Governors, Principal and Fellows of McGill College" ("McGill College") was incorporated in 1821 under Royal Charter and is a university with the power of conferring degrees. The Royal Institution for the Advancement of Learning ("The Royal Institution") was incorporated in 1802 and holds all property acquired by, transferred or bequeathed to McGill College and assumes all debt incurred by McGill College. Together, these two corporations constitute the entity known as McGill University ("McGill" or the "University"). McGill's operations include all of the activities of its teaching and research units such as the Montreal Neurological Institute, Macdonald Campus in Sainte-Anne-de-Bellevue and the Morgan Arboretum.

McGill is a not-for-profit organization dedicated to providing post-secondary education and to conducting research and is exempt from tax under the provisions of the *Canadian Income Tax Act*.

### 2. Accounting policies

The financial statements of the University have been prepared in accordance with Canadian accounting standards for not-for-profit organizations (ASNPO) using the deferral method and include the following significant accounting policies:

Adoption of the amendments to Section 3400, Revenue

Effective May 1, 2022, McGill has adopted the amendments to Handbook Section 3400, Revenue ("Section 3400"), which provides additional guidance relating to the accounting for multiple elements of a contract, percentage of completion, determination of principal or agent, and bill and hold transactions.

The adoption of these amendments had no material impact on the disclosures, nor on the amounts recognized in McGill's financial statements in the current period.

Adoption of the amendments to Section 3462, Employee future benefits

In the current year, the University has applied the amendments to Handbook Section 3462, Employee future benefits, which resulted in a change in the measurement of the University's defined benefit obligation in connection with the post-employment benefit plan sponsored by the University. For defined benefit plans with no legislative, regulatory or contractual requirement to prepare a funding valuation, the amendments remove the accommodation to allow for the use of a funding valuation. The defined benefit obligation was previously measured using a funding valuation. As a result of the amendments and due to the absence of legislative, regulatory or contractual requirements for such plan, the University is required to measure the post-employment benefit obligation using an accounting valuation.

The cumulative effects of applying the amendments of \$8,406 are recorded in opening net assets as at May 1, 2022.

#### Consolidation

The net results of not-for-profit organizations affiliated with McGill are not reported in these financial statements, as those organizations are not under the control of McGill.

# The Royal Institution for the Advancement of Learning / McGill University Notes to the financial statements

April 30, 2023

(Tabular amounts in thousands of dollars)

## 2. Accounting policies (continued)

#### Revenue recognition

The University follows the deferral method of accounting for restricted contributions, which includes gifts and bequests, grants and contracts. Under the deferral method, amounts that are restricted are recorded as deferred contributions and are recognized as revenue when the related expense is incurred. Where contributions relate to capital assets, the revenue is recognized on the same basis as the amortization of the asset acquired. Unrestricted contributions are recognized as revenue when received. Endowment contributions are recognized as a direct increase in net assets in the year in which they are received. Pledged donations are not recognized until received.

Interest revenue and investment income are recorded on an accrual basis. Realized gains and losses on sales of investments are recorded when securities are sold based on the cost. Unrealized gains and losses related to the change in fair value are recorded as investment income. To the extent that investment income is restricted, it is included in the deferred contributions account and recognized when the related expense is incurred, except for the excess or deficiency of amounts made available for spending and unrealized gains and losses on externally restricted endowments, which are recorded as a direct increase or decrease to endowments.

Tuition and fees are recognized as revenue in the year during which the course sessions are held.

Sales of goods and services are recognized at the point of sale or when the service has been provided.

Gifts in kind are recorded at their fair value on receipt or at a nominal value when fair value cannot be reasonably determined. The value of gifts in kind in 2023 is \$0.4 million (\$61.4 million in 2022). In 2022, two gifts in kind represent \$61.2 million. The value of contributed volunteer hours is not recognized in these financial statements.

Government operating grants are recorded in the period for which they are granted.

Research grants are recorded based on the deferral method and are recognized as revenue in the year in which related expenses are recognized.

## Financial instruments

#### Initial measurement

Financial assets and financial liabilities originated or exchanged in arm's length transactions are initially recognized at fair value when the University becomes a party to the contractual provisions of the financial instrument. Financial assets and financial liabilities originated or exchanged in related party transactions are initially recognized at cost.

The cost of a financial instrument in a related party transaction depends on whether the instrument has repayment terms. The cost of financial instruments with repayment terms is determined using its undiscounted cash flows, excluding interest and dividend payments, less any impairment losses previously recognized by the transferor. The cost of financial instruments without repayment terms is determined using the consideration transferred or received by the University in the transaction.

Notes to the financial statements

April 30, 2023

(Tabular amounts in thousands of dollars)

## 2. Accounting policies (continued)

Financial instruments (continued)

#### Subsequent measurement

All financial instruments are subsequently measured at amortized cost except for investments and derivative financial instruments, which are measured at fair value at the balance sheet date. Fair value fluctuations, dividends and interest accrued, gains and losses realized on disposal and unrealized gains and losses are included in investment and interest income. The fair value quote received from the bank counterparty is used as a proxy for the fair value of derivative financial instruments.

#### Transaction costs

Transaction costs related to financial instruments measured at fair value are expensed as incurred. Transactions costs related to the other financial instruments are added to the carrying value of the asset or netted against the carrying value of the liability and are then recognized over the expected life of the instrument using the straight-line method. Any premium or discount related to an instrument measured at amortized cost is amortized over the expected life of the item using the straight-line method and recognized in the statement of revenue and expenses as interest income or expense.

#### **Impairment**

With respect to financial assets measured at cost or amortized cost, the University recognizes in the statement of revenues and expenses an impairment loss, if any, when it determines that a significant adverse change has occurred during the period in the expected timing or amount of future cash flows. When the extent of impairment of a previously written-down asset decreases and the decrease can be related to an event occurring after the impairment was recognized, the previously recognized impairment loss shall be reversed in the statement of revenue and expenses in the period the reversal occurs.

#### Derivative financial instruments

The University uses interest rate swap contracts to manage its interest rate risk pertaining to long-term debt as well as foreign exchange forward contracts to manage foreign exchange risk arising from currency investments. The University has chosen not to prepare the documentation required to apply hedge accounting. Consequently, interest rate swap contracts and foreign exchange contracts are recognized at fair value in the balance sheet within marketable securities. Fair value is determined using stock market quotes and the prices obtained from financial institutions for identical or similar derivative financial instruments.

#### Foreign exchange

Monetary assets and liabilities and other assets accounted for at fair value denominated in foreign currencies are translated into Canadian dollars using foreign exchange rates at the balance sheet date. Non-monetary assets and liabilities are translated at historical rates. Revenue and expense items are translated into Canadian dollars at the rates of exchange prevailing at the date of the transaction. The gain or loss resulting from translation is included in the statement of revenue and expenses.

#### Cash and cash equivalents

Cash and cash equivalents comprise cash and short-term investments with a term to maturity of three months or less at the date of acquisition.

Notes to the financial statements

April 30, 2023

(Tabular amounts in thousands of dollars)

## 2. Accounting policies (continued)

#### Student loans

Student loans are due within one year after graduation and do not bear interest up until that time. After their due date, interest is charged based on the prevailing rates when the loan agreements were signed. A provision is recorded for estimated uncollectible amounts.

## Inventory

Inventory, including books and supplies, is valued at the lower of cost (calculated using the first-in, first-out method) and net realizable value.

#### Capital assets

Capital assets are recorded at cost. Constructed assets do not include interest incurred during construction. Contributed capital assets are recorded at appraised fair value at the date of contribution when fair value can be reasonably estimated; otherwise, they are recorded at a nominal amount. Non-depreciable assets, including artwork and collections, are recorded at appraised value at the time of acquisition. Amortization of assets under development commences when development is completed. The amortization is calculated on a straight-line basis over the estimated useful life in years of various asset categories as follows:

Land improvements 10 or 20 years
Buildings 20 to 50 years
Major renovations 20 to 40 years

Leasehold improvements

Over term of lease, to a maximum of 10 years

Equipment 3 to 20 years
Rolling stock 5 years
Library materials 10 years
Intangible assets (primarily software) 3 to 5 years

## Write-downs of tangible capital assets and intangible assets

When conditions indicate that a tangible capital asset or an intangible asset is impaired, the net carrying amount of the tangible capital asset or the intangible asset shall be written down to the asset's fair value or replacement cost. The write-downs of tangible capital assets and intangible assets shall be accounted for as expenses in the statement of revenue and expenses. A write-down shall not be reversed.

#### Net assets

Balances invested in capital assets represent net assets that are not available for other purposes because they have been invested in capital assets.

Endowments must be used in accordance with the various purposes established by donors, with endowment principal maintained intact over time in accordance with McGill's endowment policy.

Internally restricted net assets are funds set aside for specific purposes as determined by the Board of Governors from time to time.

## Employee future benefits

The University has a defined contribution pension plan, which has a defined benefit component that provides a minimum level of pension benefits for eligible plan members. The University also has certain post-employment benefits plans and a legacy defined benefit pension plan.

# The Royal Institution for the Advancement of Learning / McGill University Notes to the financial statements

April 30, 2023

(Tabular amounts in thousands of dollars)

## 2. Accounting policies (continued)

#### Employee future benefits (continued)

The cost of providing defined pension benefits and post-employment benefit plans other than pensions is determined by independent actuaries. The University has chosen to evaluate the accrued benefit obligations by using the actuarial valuation for funding purposes for the defined pension benefits plan and the actuarial valuation for accounting purposes for the post-employment benefit plan. The actuarial valuation performed every three years is based on the projected benefit method prorated on service (which incorporates management's best estimate of future salary levels, other cost escalation, retirement ages of employees and other actuarial factors). The most recent actuarial evaluation for funding purposes was dated December 31, 2022.

For the purpose of calculating the expected return on plan assets, the assets are valued at fair value.

#### The University recognizes:

- in the balance sheet, the accrued benefit obligations, reduced by the fair value of plan assets and adjusted for any valuation allowance;
- in the statement of revenue and expenses, the cost of the plan for the year; and
- in the statement of changes in net assets, revaluations and other items arising in particular from the difference between the actual return on plan assets and the return calculated using the discount rate determined from actuarial gains and losses, past services, settlement, compression and asset ceiling for defined benefits.

#### Asset retirement obligations

The University recognizes the liability for an asset retirement obligation arising from the acquisition, development, construction, or normal operation of a long-lived asset, in the year in which it is incurred and when a reasonable estimate of the amount of the obligation can be made. The liability is measured at the best estimate of the expenditure required to settle the present obligation. The corresponding cost is capitalized as part of the related asset and is amortized over the asset's useful life. In subsequent years, the liability is adjusted for changes resulting from the passage of time and revisions to either the timing or the amount of the original estimate of the undiscounted cash flows or the discount rate. The accretion of the liability as a result of the passage of time is charged to earnings while changes to the liability resulting from revisions to either the original estimate of the undiscounted cash flows or the discount rate are accounted for as an adjustment to the carrying amount of the related long-lived asset.

The University is aware that there are contaminants in some of its buildings. However, the University is unable to evaluate the costs associated with these contaminants and if or when these costs will be incurred. Therefore, no liability has been recorded.

#### Use of estimates

The preparation of financial statements in accordance with Canadian ASNPO requires management to make estimates and assumptions that affect the amounts of assets and liabilities, the disclosure of contingent assets and liabilities, and the amounts of revenues and expenses reported in the financial statements. In particular, significant estimates are made regarding valuation of receivables, fair values of non-publicly traded investments and financial instruments, estimated useful life of capital assets, provisions for contingencies, pay equity and employee future benefits. Actual results may ultimately differ from these estimates.

**Notes to the financial statements** 

April 30, 2023

(Tabular amounts in thousands of dollars)

#### 3. Receivables

	2023	2022
	\$	\$
Operating, net of provision for doubtful accounts of \$985		
(\$1,026 as at April 30, 2022)	42,146	44,285
Student loans, net of provision for doubtful accounts of \$374		
(\$461 as at April 30, 2022)	1,788	1,674
Investment income	2,698	1,905
Government operating grants	85,458	71,672
Grants and contracts related to research – short-term	248,832	247,498
Capital grants receivable – short-term	72,635	75,954
	453,557	442,988

#### 4. Capital grants receivable

Capital grants receivable relate to capital grants approved by the Ministère de l'Enseignement supérieur (MES) but funded through long-term debt issued in McGill's name or not yet funded. These amounts are due immediately; however, only a portion of their collection is expected within the next fiscal year and the remainder is presented as long-term.

### 5. Loan receivable

Loan receivable bears interest at a rate of 2.208% (two loans at 2.208% and 3.013% as at April 30, 2022), with a maturity of seven years.

## 6. Capital assets

			2023	2022
		Accumulated		
`	Cost	amortization	Net book value	Net book value
	\$	\$	\$	\$
Land	29,023	_	29,023	29,023
Land improvements	64,170	32,255	31,915	32,460
Buildings	665,793	409,789	256,004	264,615
Major renovations	1,588,845	564,313	1,024,532	1,003,260
Leasehold improvements	37,432	12,612	24,820	25,540
Equipment	571,132	314,244	256,888	252,164
Rolling stock	2,546	1,679	867	713
Library materials	224,771	123,111	101,660	97,523
Intangible assets	63,013	57,589	5,424	20,479
Non-depreciable assets	36,462	_	36,462	36,230
	3,283,187	1,515,592	1,767,595	1,762,007
Assets under development	271,664	_	271,664	151,226
	3,554,851	1,515,592	2,039,259	1,913,233

2023

# The Royal Institution for the Advancement of Learning / McGill University

Notes to the financial statements

April 30, 2023

(Tabular amounts in thousands of dollars)

#### 7. Bank indebtedness

In accordance with MES regulations, McGill's Board of Governors has approved maximum borrowings of \$400 million (\$400 million as at April 30, 2022), under short-term credit facilities, of which none has been used as at April 30, 2023 (none as at April 30, 2022). There are \$248.6 million in short-term borrowings from Financement-Québec related to capital projects included in bank indebtedness (\$36.2 million in 2022) at an average rate of 3.63% (0.81% as at April 30, 2022). Unsecured and uncommitted operating lines of credit, totalling \$545 million (\$545 million as at April 30, 2022), are available to McGill and are normally drawn through bankers' acceptances for periods of up to one year. The lines of credit bear interest at the prime rate or banker's acceptance rate. The prime rate averaged 5.58% for the year (2.53% in 2022). Through the use of bankers' acceptances and cross currency swaps, the average cost of borrowing for the year was nil (0.25% as at April 30, 2022). The banker's acceptance rate in effect as at April 30, 2023, was 4.96% (1.33% as at April 30, 2022). There were no banker's acceptances outstanding at year-end (nil as at April 30, 2022).

## 8. Accounts payable and accrued liabilities

Accounts payable and accrued liabilities include \$3.6 million (\$13.0 million as at April 30, 2022) of government remittances.

#### 9. Deferred contributions

Deferred contributions represent the unspent portion of funds received for restricted purposes other than capital asset purchases, which are included under deferred capital contributions in Note 10.

	\$	\$
Balance, beginning of year	899,424	824,046
Restricted funds received during the year	461,858	489,126
Gifts and bequests	62,722	73,568
Amortization of deferred contributions	(506,362)	(487,316)
Balance, end of year	917,642	899,424

The balance at the end of the year is composed of:

	2023	2022
	\$	\$
Federal grants	467,180	465,865
Provincial grants	136,609	142,159
United States grants	13,609	14,388
Other grant sponsors	33,958	30,868
Contracts	37,338	38,544
Gifts and bequests	207,163	188,511
Endowment income	16,137	13,581
Investment income	5,648	5,508
	917,642	899,424

2022

**Notes to the financial statements** 

April 30, 2023

(Tabular amounts in thousands of dollars)

# 10. Deferred capital contributions

Deferred capital contributions represent the unamortized amount of donations and grants received for the purchase of capital assets. The amortization of deferred capital contributions is recorded as grant revenue in the statement of revenue and expenses. The deferred capital contributions balance consists of the following:

	2023	2022
	\$	\$
Balance, beginning of year	1,177,714	1,105,425
Deferred capital contributions received	201,105	152,251
Amortization of deferred capital contributions	(95,267)	(79,962)
Balance, end of year	1,283,552	1,177,714
Composed of contributions from the following sources:		
MES	853,947	727,323
Other provincial	139,722	147,439
Federal	183,139	190,890
Gifts and donations	94,777	100,294
Specific grant agreements	11,967	11,768
Balance, end of year	1,283,552	1,177,714

**Notes to the financial statements** 

April 30, 2023

(Tabular amounts in thousands of dollars)

# 11. Long-term debt

	2023	2022
	\$	\$
- ()		
Government of Québec debt notes <sup>(i)</sup>		
2.947%, due September 1, 2022	_	750
2.947%, due September 1, 2022	_	720
2.226%, due September 1, 2022	_	924
3.013%, due September 28, 2022	_	1,059
2.044%, due October 1, 2022	_	509
1.639%, due March 1, 2023		1,108
2.324%, due September 1, 2024	2,692	4,487
2.054%, due November 1, 2024	3,776	5,664
2.949%, due March 1, 2025	11,383	16,523
0.760%, due November 1, 2025	2,669	3,559
2.408%, due September 1, 2026	35,880	38,640
2.149%, due September 1, 2026	8,482	10,109
1.499%, due October 1, 2026	8,079	10,099
2.126%, due March 1, 2027	3,270	4,088
2.280%, due September 1, 2027	34,752	36,489
2.787%, due September 1, 2027	44,702	48,779
3.691%, due October 1, 2027	609	_
3.691%, due October 1, 2027	2,163	-
3.021%, due December 1, 2028	6,903	8,013
3.082%, due December 1, 2029	78,881	89,692
2.208%, due December 12, 2029	2,227	2,517
2.379%, due November 1, 2032	114,945 12,000	126,506
4.991%, due June 1, 2034 3.680%, due June 1, 2034		13,000
3.161%, due June 1, 2034	35,700 39,600	37,800 41,800
2.451%, due November 1, 2034	4,942	5,353
2.549%, due November 1, 2039	60,054	63,586
1.954%, due November 1, 2040	117,385	123,906
2.592%, due October 1, 2041	86,194	90,731
2.592%, due October 1, 2041	13,064	13,752
4.231%, due October 1, 2042	23,761	
2.933%, due December 1, 2042	48,463	50,887
3.218%, due December 1, 2043	19,878	20,824
Total	822,454	871,874
	-	·
McGill Senior Unsecured Debentures(ii)		
6.150% Series "A", mature on September 22, 2042	150,000	150,000
3.975% Series "B", mature on January 29, 2056	160,000	160,000
2.926% Series "C", mature on July 26, 2049	90,000	90,000
	400,000	400,000
Loans payable(iii) (iv)	49,520	51,754
Bond discounts and issuance costs	(4,383)	(4,589)
bond discounts and issuance costs	45,137	47,165
	15/15/	17,103
Total long-term debt	1,267,591	1,319,039
Current portion	74,934	78,188
	1,192,657	1,240,851

**Notes to the financial statements** 

April 30, 2023

(Tabular amounts in thousands of dollars)

## 11. Long-term debt (continued)

(i) Notes are secured by the Government of Québec, and regular interest and capital repayments are made by the Government on McGill's behalf. Interest on the notes is paid semi-annually and capital repayments are due on each note's anniversary date. Capital repayments due annually and final payments including lump sums due at maturity are as follows:

	Annual payment	Final payment on maturity
	\$	\$
2.947%, due September 1, 2022*	_	750
2.947%, due September 1, 2022*	_	720
2.226%, due September 1, 2022	_	924
3.013%, due September 28, 2022*	_	1,059
2.044%, due October 1, 2022	_	509
1.639%, due March 1, 2023		1,108
2.324%, due September 1, 2024	1,795	897
2.054%, due November 1, 2024	1,888	1,888
2.949%, due March 1, 2025	5,140	6,243
0.760%, due November 1, 2025	890	889
2.408%, due September 1, 2026	2,760	27,600
2.149%, due September 1, 2026	1,626	3,605
1.499%, due October 1, 2026	2,020	2,019
2.126%, due March 1, 2027	819	813
2.280%, due September 1, 2027	1,738	27,800
2.787%, due September 1, 2027	4,077	28,394
3.691%, due October 1, 2027	122	121
3.691%, due October 1, 2027	433	431
3.021%, due December 1, 2028	1,110	1,353
3.082%, due December 1, 2029	10,812	14,009
2.208%, due December 12, 2029*	297	339
2.379%, due November 1, 2032	11,562	10,887
4.991%, due June 1, 2034	1,000	1,000
3.680%, due June 1, 2034	2,100	12,600
3.161%, due June 1, 2034	2,200	15,400
2.451%, due November 1, 2034	412	410
2.549%, due November 1, 2039	3,533	3,526
1.954%, due November 1, 2040	6,521	6,528
2.592%, due October 1, 2041	4,537	4,537
2.592%, due October 1, 2041	688	688
4.231%, due October 1, 2042	1,188	1,189
2.933%, due December 1, 2042	2,423	2,426
3.218%, due December 1, 2043	947	938

<sup>\*</sup> Annual payments vary from year to year.

<sup>(</sup>ii) McGill periodically issues unsecured debentures with 40-year terms that are repayable in full at maturity. Unlike MES notes, McGill will be required to repay these obligations from resources generated by McGill. Semi-annual interest payments are paid by McGill.

Notes to the financial statements

April 30, 2023

(Tabular amounts in thousands of dollars)

## 11. Long-term debt (continued)

- (iii) In August 2017, McGill entered into a 10-year loan agreement of \$25 million, with a 20-year amortization period. The loan bears interest at the banker's acceptance rate plus 0.73% with a 10-year rate swap for an all-in rate of 2.84%.
- (iv) In April 2022, McGill entered into a term loan facility of \$31.3 million. The initial term of the loan is 5 years. The loan bears interest at the banker's acceptance rate plus 0.38% with a 20-year interest rate swap agreement. The all-in interest rate is 3.48% for the 5-year term.

Repayments of the principal due in each of the next five years are as follows:

	<b>\$</b>
2024	74,934
2025	75,218
2026	66,265
2027	92,265
2028	122,225

## 12. Employee future benefits

#### Pension plan

The University has a defined contribution pension plan (the "Plan"), which has a defined benefit component that provides a minimum level of pension benefits for eligible plan members. Employee contributions are accumulated together with employer contributions and invested in the Plan's accumulation fund. Upon an employee's retirement, the accumulated amount is available for the purchase of a retirement annuity to be underwritten by a provider of the retiree's choice. Prior to January 1, 2011, employees were able to obtain a McGill annuity upon retirement. Plan members eligible to the defined benefit component that provides a minimum level of pension benefits who terminate or retire on or after August 31, 2020, can receive their defined benefit minimum supplement as a monthly lifetime pension.

The University measures its accrued benefit obligations and fair value of the plan assets for accounting purposes as at April 30 of each year. The most recent actuarial valuation of the pension plan for funding purposes was as at December 31, 2022, and the next required valuation will be no later than as at December 31, 2025. The contributions made by the University for the period are \$10,086 (\$12,562 as at April 30, 2022).

#### Post-employment benefit obligation

The University provides post-employment benefits other than pension benefits to eligible retired employees, including health and dental care. The present value of these commitments as at April 30, 2023, is estimated at \$90.8 million (\$84.7 million as at April 30, 2022). These amounts are recorded as liabilities.

#### Pension plan defined contribution plan

The University has a defined contribution pension plan offered to basically all employees. The University contributes to the Plan up to a maximum of 10.8% of the employees' basic earnings depending on the age of the employee.

**Notes to the financial statements** 

April 30, 2023

(Tabular amounts in thousands of dollars)

## 12. Employee future benefits (continued)

Pension plan defined contribution plan (continued)

The significant information about the University's Plan is as follows:

	2023	2022
	\$	\$
Cash payments recognized Benefit costs	45,437 30,018	46,419 28,654
Defined benefit cost Current service cost	7,866	7,060
Interest cost (earned) on accrued benefit obligation	1,561	(911)
	9,427	6,149

The information about the University's accrued pension liability is as follows:

	2023	2022
	\$	\$
Accrued benefit obligations	176,032	289,895
Fair value of plan assets	110,378	246,910
Plan deficit	65,654	42,985
Accrued pension liability	65,654	42,985

Based on the fair value of Plan assets, the assets of the Plan are composed of:

	2023	2022
	%	%
Buy-in group annuity contract	94.88	_
Cash equivalents	4.85	2.31
Alternative assets	0.18	2.42
Equity	0.01	54.05
Fixed income	0.08	41.22

McGill purchased an annuity buy-in contract for \$137.2 million for all pensioners of the plan who retired up to March 31, 2023, with respect to monthly pensions payable from the plan starting August 1, 2023. The buy-in group annuity contract is valued using assumptions as published by the Canadian Institute of Actuaries for Hypothetical Wind-Up and Solvency Valuations.

**Notes to the financial statements** 

April 30, 2023

(Tabular amounts in thousands of dollars)

Balance, end of year

# 12. Employee future benefits (continued)

The significant assumptions used are as follows:

	2023	2022
	%	%
Discount rate		
Active	5.75	5.75
Retirees	4.50	4.50
Salary inflation allowance	3.00	3.00
Post-employment benefit obligation – unfunded benefits		
	2023	2022
	\$	
	*	\$
Balance, beginning of year	84,655	83,930
Adoption of the amendments to Section 3462	8,406	_
Balance, beginning of year, adjusted	93,061	83,930
Current service cost	1,124	715
Interest cost on accrued benefit obligation	4,144	4,018
Benefits paid	(4,172)	(4,008)
Actuarial gain	(3,387)	_

The significant assumptions used are as follows (weighted average):

	2023	2022
	%	%
Post-employment benefit obligation as at year-end		
Discount rate – active	5.75	5.75
Discount rate - retirees	4.75	4.50
Rate of compensation increase – Academics	4.50	4.50
Rate of compensation increase – Non-academics	3.25	3.00
Health care cost trend rates		
Current trend rate	4.63	4.42
Ultimate trend rate	4.00	4.00
Year of ultimate trend rate	2040	2040

90,770

84,655

Notes to the financial statements

April 30, 2023

(Tabular amounts in thousands of dollars)

## 13. Externally restricted for endowment purposes

	2023	2022
	\$	\$
Faculty endowments	624,136	601,045
Student aid	518,197	490,449
Research endowments	118,519	116,887
Emerging priorities	15,376	15,808
Library endowments	26,190	25,949
Student services	8,387	8,348
Annuities	3,941	4,594
	1,314,746	1,263,080
Accumulated income	434,352	484,065
Unrealized gain (loss)	73,278	(7,674)
	1,822,376	1,739,471

Endowments consist of externally restricted donations received by the University. The endowment principal is required to be maintained intact over time subject to the University's capital preservation investment and disbursement policy. The investment income generated from endowments must be used in accordance with the various purposes established by the donors. The University ensures, as part of its fiduciary responsibilities, that all funds received with a restricted purpose are expended for the purpose for which they are provided.

Investment income on endowments, which comprises interest, dividends and realized and unrealized gains and losses, is recorded in the statement of revenue and expenses when this income is available for spending at the discretion of the University or is available for spending as conditions have been met. A policy has been established by the University with the objective of protecting the real value of endowments by limiting the amount of income made available for spending and requiring reinvestment of income not made available. The amount made available for spending is set by authorization of the Board of Governors at 4.00% (4.00% in 2022) of the average fair value of the endowments of the past three years. The excess of actual income over the amount made available for spending is recorded as a direct increase in endowment funds. In the event that the actual income is less than the amount made available for spending or the income is negative, the shortfall is taken from the accumulated reinvested income and is recorded as a direct decrease in net assets. In accordance with the policy, the unspent portion of the amount made available for spending is capitalized and recorded as a direct increase in endowment funds. For individual endowment funds without sufficient accumulated reinvested income, endowment capital may be encroached upon. These amounts are expected to be recovered by future net investment income.

In addition, the Board of Governors has approved a charge of 1.10% (1.10% in 2022) of the fair value of investments to cover internal and external investment management costs. As these costs are recorded in the operating and restricted funds, this amount is included in the interfund transfers each year.

Notes to the financial statements

April 30, 2023

(Tabular amounts in thousands of dollars)

## 14. Internally restricted net assets

	2023	2022
	\$	\$
Self-financing teaching and research	52,376	40,074
Professor start-up funds	14,230	15,080
Emerging priorities	20,005	20,005
Other	50,274	46,674
	136,885	121,833

#### 15. Investment and interest income

	2023	2022
	\$	\$
Change in fair value of investments	7,571	(842)
Change in fair value of derivative financial instruments	(13,973)	(4,900)
Interest income	33,582	8,419
Investment income	73,448	77,938
	100,628	80,615

## 16. Net change in non-cash working capital items

	2023	2022
	\$	\$
Receivables (operating, student loans and investment income)	1,232	(17,598)
Prepaid expenses	(5,762)	1,377
Inventory	318	200
Accounts payable and accrued liabilities	(7,875)	24,312
Unearned revenue	13,905	(3,711)
	1,818	4,580

#### 17. Financial instruments

Financial risks

McGill is subject to market risk, which is the risk that the value or future cash flows of a financial instrument will fluctuate as a result of changes in market prices. Market risk comprises currency risk, interest rate risk and other price risk. The concentration of risk is minimized because of McGill's diversification of its investment portfolio.

The University has foreign currency risk arising from its foreign-denominated marketable securities. As at April 30, 2023, McGill's foreign-denominated marketable securities had a fair value of \$1.354 billion (\$1.225 billion as at April 30, 2022), the most significant of which was U.S. dollar-denominated marketable securities of \$829 million (\$753 million as at April 30, 2022).

**Notes to the financial statements** 

April 30, 2023

(Tabular amounts in thousands of dollars)

## 17. Financial instruments (continued)

#### Financial risks (continued)

The University has interest rate risk from the impact of interest rate changes on McGill's cash flows for variable rate debt and financial position for the impact of changes in interest rates on the fair value of fixed-rate marketable securities.

McGill is exposed to other price risk. Other price risk is the risk that the fair value or future cash flows of a financial instrument will fluctuate because of changes in market prices (other than those arising from interest rate risk or currency risk), whether those changes are caused by factors specific to the individual financial instrument or its issuer, or factors affecting all similar financial instruments traded in the market. The University is exposed to other price risk through its marketable securities.

McGill is also exposed to credit risk from its debtors. A significant portion of McGill's receivables is due from governments, which are believed to be at low risk of default. For the remaining receivables, the concentration of risk is minimized because of McGill's large and diverse base of counterparties and investments.

McGill's objective is to have sufficient liquidity to meet its liabilities when due. McGill monitors its cash balances and cash flows generated from operations to meet its requirements. As at April 30, 2023, the most significant financial liabilities are bank indebtedness, accounts payable and accrued liabilities and long-term debt.

#### Derivatives

As approved by the Investment Committee of the Board, McGill has forward contracts of US\$282.4 million with a forward rate of 1.3431 as at April 30, 2023, maturing through May 2023 (US\$314.4 million with a forward rate of 1.2707 as at April 30, 2022, maturing through May 2022). In addition, McGill has forward contracts outstanding of €29.3 million with a forward rate of 1.4782 as at April 30, 2023, maturing through July 2023 (nil as at April 30, 2022). As at April 30, 2023, the fair value of these contracts was an unrealized loss of \$4.2 million, which was recorded in marketable securities (an unrealized loss of \$2.3 million as at April 30, 2022).

In October 2003, McGill entered into an agreement with RBC Dominion Securities (RBCDS) whereby it invested in a US\$13.0 million U.S. dollar-denominated bond maturing in 2029. Under this agreement, the bond principal and the semi-annual interest payments due to McGill were swapped with RBCDS in exchange for RBCDS paying McGill \$85.7 million in 2029. The fair value of the bond and the swap agreement is \$70.5 million (\$68.5 million as at April 30, 2022) and is included in marketable securities.

The U.S. dollar-denominated investment outstanding will result (at maturity) in the forfeiture of the interest receivable in exchange for a fixed amount of proceeds. As at April 30, 2023, the fair value of the swap is \$49.3 million (\$47.3 million as at April 30, 2022).

The future value of this investment, including accumulated growth to the year 2042, is planned to be used to redeem the \$150.0 million of outstanding senior debentures.

The University entered into rate lock contracts amounting to \$120.0 million of nominal value with a settlement date of May 12, 2023. As at April 30, 2023, the fair value of the rate locks is an unrealized loss of \$2.9 million which has been included in marketable securities (an unrealized gain of \$11.8 million as at April 30, 2022). The University entered into the rate lock contracts to protect against a rate increase for the remaining anticipated issuance of \$150.0 million of long-term debt. The contracts are rolled-over every three months with a settlement at market value, yielding a realized gain or loss, until the full issuance of the long-term debt.

# The Royal Institution for the Advancement of Learning / McGill University Notes to the financial statements

April 30, 2023

(Tabular amounts in thousands of dollars)

## 17. Financial instruments (continued)

### Derivatives (continued)

In August of 2017, McGill entered into a Term Loan Facility with BMO for \$25.0 million to finance the property located at 680 Sherbrooke West, Montréal. The term of the loan is 10 or 20 years at the election of the University. As part of the loan agreement with BMO, the University agrees to enter into an interest rate swap agreement with the Bank on the closing rate for a term not exceeding 20 years. As of August 2017, the all-in interest rates would be 2.84% for a 10-year term. As of April 30, 2023, the fair value of the swap arrangement incurred an unrealized gain of \$0.1 million (\$1.5 million unrealized gain in 2022).

In April 2022, McGill entered into a Term Loan Facility with TD for \$31.3 million to finance a library management facility located in Valleyfield. The initial term of the loan is 5 years. As part of the loan agreement, the University agrees to enter into a 20 year interest rate swap agreement with the Ministère des Finances. The all-in interest rate is 3.48% for the 5-year term. As of April 30, 2023, the fair value of the swap arrangement incurred an unrealized gain of \$0.8 million (\$0.8 million unrealized gain in 2022).

#### Marketable securities

The marketable securities portfolio comprises the following types of investments:

	2023	2022
	%	%
Canadian equity	9.0	10.5
U.S. equity	26.9	27.2
Non-North American equity	22.6	22.6
Canadian fixed income	11.9	14.0
U.S. fixed income	0.3	0.1
Hedge funds	4.2	4.0
Alternate strategies, including private equity and other	25.1	21.6
	100.0	100.0

Short-term investments consist of highly liquid fixed-income securities maturing within one year and bearing interest rates ranging from 3.49% to 5.60% (0.34% to 5.66% as at April 30, 2022).

## 18. Pledges

Outstanding donation pledges, net of provision for doubtful accounts of \$1.4 million, as at April 30, 2023, amounted to \$274.4 million (\$241.0 million, net of provision of provision for doubtful accounts of \$1.7 million, as at April 30, 2022). These have not been recognized in the financial statements.

Notes to the financial statements

April 30, 2023

(Tabular amounts in thousands of dollars)

#### 19. Commitments

### Operating leases

The future minimum lease payments under existing operating leases due in the forthcoming years are as follows:

	<b>Þ</b>
2024	18,918
2025	16,671
2026	12,890
2027	11,521
2028	8,473
2029 and thereafter	45,286
	113,759

#### Construction in progress

McGill has undertaken the construction of several new buildings and, as a result, has commitments totalling \$226.0 million. These commitments are expected to be met in the normal course of operations.

Private equity and private real estate funding commitments

As part of its investment activities, McGill places some of its endowment investments through private equity and private real estate funds. McGill is committed to invest an additional \$347.1 million within the next five years in accordance with its arrangements with these funds.

#### 20. Contingent liabilities

#### Litigation

In the normal course of its activities, McGill is party to various legal proceedings, including claims related to labour laws and the Civil Code of Québec. Although it is not possible to determine the ultimate outcome of such proceedings initiated and ongoing as at April 30, 2023, management is of the opinion that they will be resolved without material effect on McGill's financial position. Any amount McGill may be required to pay will be charged to operations in the year of settlement; if the amount can be estimated and is considered likely to occur, it will be provided for in accrued liabilities.

In the normal course of McGill's building construction projects, various claims secured by construction hypothecs have been made by building contractors to secure payments. Such hypothecs are related to the buildings constructed or under construction.

### 21. Subsequent event

On August 28, 2023, McGill issued \$60 million, in notional value, in additional aggregate Series A Senior unsecured debentures, bearing interest at 6.15%, with semi-annual interest payments, maturing on September 22, 2042.



Appendix A	GOVERNANCE ACTIVITIES DELEGATED BY THE BOARD AND THOSE SUBJECT TO BOARD AUTHORITY			
	(Based on the authority of Board Committees established in Committees' Terms of Reference)			

#### **PURPOSE OF APPENDIX A:**

Pursuant to article 6 of the Policy, this table reflects the functions delegated by the Board to its Standing Committees, as provided for in the Standing Committees' Terms of Reference approved by the Board.

In particular, the table lists the specific governance activities, approval for which has been delegated by the Board to a Board Standing Committee and those that are subject to the authority of the Board. As the authority to approve the contract lies with the Board or a Board Committee, the Board or Board Committee shall designate the signing officer(s).

GOVERNANCE ACTIVITY REQUIRING APPROVAL	AUDIT /RISK	BPC	FINANCE	HR	INVESTMENT	Ħ	BOARD- /EXEC
External audit plan and fees	X						
Engagement of external audit firms for specialized services other than the auditing of financial statements	×						
Engagement of independent advisors related to audit activities and services	X						
Appointment of external auditors for annual audit	X						X
Lease of immoveable property between \$6 million and up to \$10 million		X					
Lease of immoveable property \$10 million and above		×					×
Grant of servitudes up to \$1 million		X					
Grant of servitudes \$1 million and above		X					×

Acquisition of servitudes between \$6 million and \$7 million	X				
Acquisition of servitudes \$7 million and above	X				X
Acquisition of immoveable property between \$6 million and up to \$7 million	×				
Acquisition of immoveable property of \$7 million and above	×				X
Disposition of immoveable property (all values)	X				X
Construction and renovation projects between \$6 million and up to \$7 million	X				
Construction and renovation projects \$7 millionand above	X				×
IT projects between \$6 million and \$7 million				X	
I <del>T projects above \$7 million</del>				X	X
Benefits coverage and related contracts and benefit rates		×			
Compensation elements of executive-		X			
Negotiation mandates		×			
Design of McGill University Pension Plan		×			X
Investment contracts between 2.5% and up to 5% of market value of McGill Investment Pool ("MIP")			X		
Investment contracts 5% and above of market value of MIP			X		X

GOVERNANCE ACTIVITY REQUIRING APPROVAL	AUDIT /RISK		<u>FIC</u>	<u>HR</u>	INVESTMENT	BOARD / EXEC
External audit plan and fees	X					
Engagement of external audit firms for specialized services other than the auditing of financial statements	<u>X</u>					
Engagement of independent advisors related to audit activities and services	<u>X</u>					
Appointment of external auditors for annual audit	X					<u>X</u>
Lease of immoveable property between \$6 million and up to \$10 million		<u>X</u>				
Lease of immoveable property \$10 million and above		<u>X</u>				X

Acquisition of servitudes between \$6 million and \$10 million	<u>X</u>			
Acquisition of servitudes \$10 million and above	<u>X</u>			<u>X</u>
Acquisition of immoveable property between \$6 million and up to \$10 million	<u>X</u>			
Acquisition of immoveable property of \$10 million and above	<u>X</u>			<u>X</u>
Disposition of immoveable property (all values)	X			<u>X</u>
Construction and renovation projects between \$6 million and up to \$10 million	X			
Construction and renovation projects \$10 million and above	X			X
IT projects between \$6 million and \$10million	<u>X</u>			
IT projects above \$10 million	X			<u>X</u>
Benefits coverage and related contracts and benefit rates		<u>X</u>		
Compensation elements of executive employment contracts		<u>X</u>		
Negotiation mandates		<u>X</u>		
Design of McGill University Pension Plan		<u>X</u>		<u>X</u>
Investment contracts between 2.5% and up to 5% of market value of McGill Investment Pool ("MIP")			<u>X</u>	
Investment contracts 5% and above of market value of MIP			<u>X</u>	X

# TABLE B: CONTRACT CLASSES ESTABLISHED PURSUANT TO ARTICLE 27 OF THE POLICY

The following table establishes contracts whose execution falls under the authority of the Principal.

In accordance with article 29 of the Policy, the contract classes may not be delegated by the Principal to other positions.

In accordance with article 28 of the Policy, a second signature is required for contracts of a value greater than \$1 million. The second signature will be obtained based on the requirements of a procedure established for this purpose.

Contract Class (Please refer to Table A for the definitions)	Contract Types under the Principal's authority	The Principal's Maximum Limit (\$)
Research and Commercialization	All applications for research funding	\$25 million
	All research award agreements listed in Table A	\$6-10 million* (see note below)
Investment Contracts (related to endowment funds)	Contracts related to investment of endowment funds	up to 2.5 % of McGill Investment Pool (MIP)
Donation, philanthropic agreements, and honorific naming agreements	Donation agreements (except those involving immovable property)  Approval of the agreement is required by the Chair of the Board or in the Chair's absence, by a Board Vice-Chair, prior to the Principal's signature	Valued from \$6 million up to \$50 million

(in line with Board 2018 resolution)	

<sup>\*</sup> This limit replaces the \$25 million limit approved by the Executive Committee of the Board of Governors in respect of CFI agreements in 2011.